



BANNERGHATTA BENGALURU

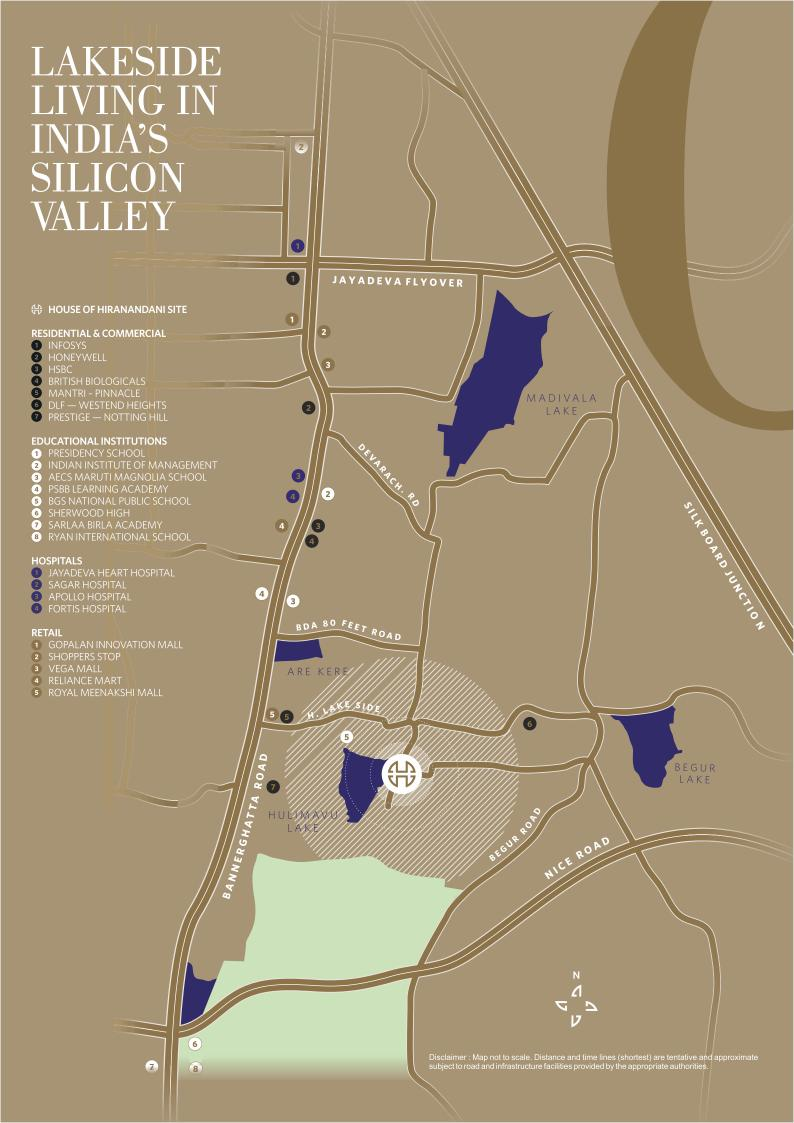
01/ WELCOME















04/ THE PROJECT— BANNERGHATTA BENGALURU





HOUSE OF HIRANANDANI HAS A UNIQUE OFFERING THAT WILL TRANSFORM BANNERGHATTA AND THE AREA AROUND HULIMAVU LAKE WITH A NEW, SELF SUFFICIENT, ALL-ENCOMPASSING COMMUNITY OF APARTMENTS.

- 1 CLUB MEADOWS
- 2 SPORTS HALL
- **3** HULIMAVU LAKE
- 4 LAKE VERANDAHS
- SWIMMING POOL CLUB
- 6 HILL CREST
- 7 QUEENSGATE
- KIDS PLAY AREA
- CRICKET PITCH
- 10 BASKET BALL COURT
- **III TENNIS COURTS**



55/ LAKE VERANDAHS



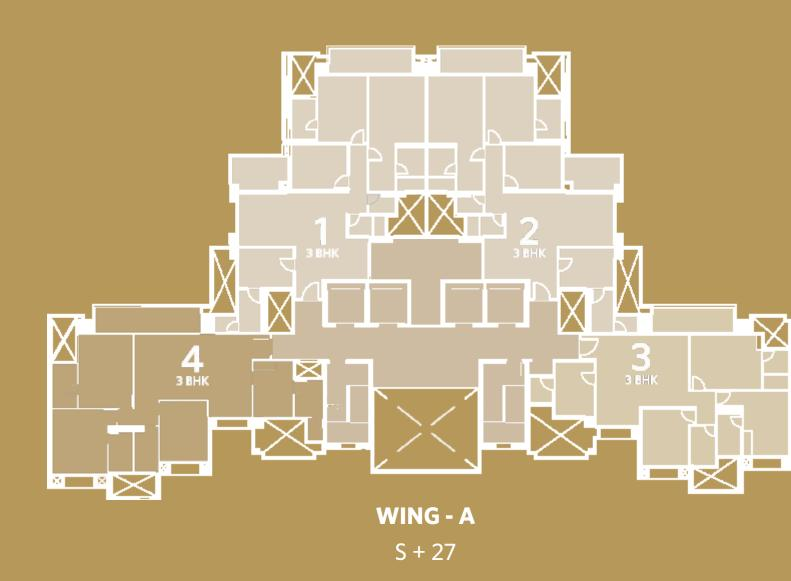
LAKE VERANDAHS IS ONE OF THE MOST ARCHITECTUALLY SIGNIFICANT BUILDINGS IN BANNERGHATTA.

LYS MAGNIFICIENT
POSITIONING, SCALE
AND DETAILING
ENSURES IT IS A
LANDMARK BUILDING.

The above images shown is for reference purpose only.

LAKE VERANDAHS

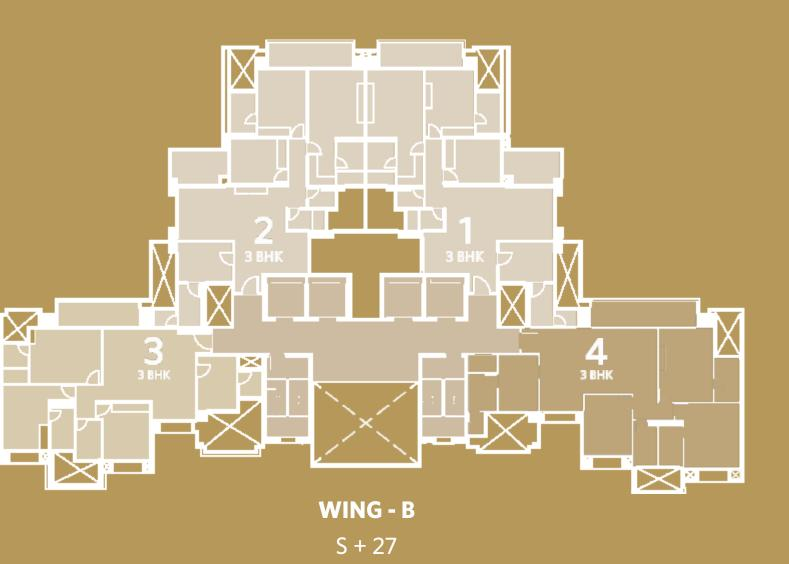
KEY PLAN : TYPICAL FLOOR



ТҮРЕ	FLAT NO.	AREA (RERA) SQ.FT	AREA (RERA) SQ.MT	DECK AREA SQ.FT	DECK AREA SQ.MT
ЗВНК	1&2	1395	129.95	183	17.00
звнк	3	1205	111.94	96	8.91
звнк	4	1313	121.98	123	11.42

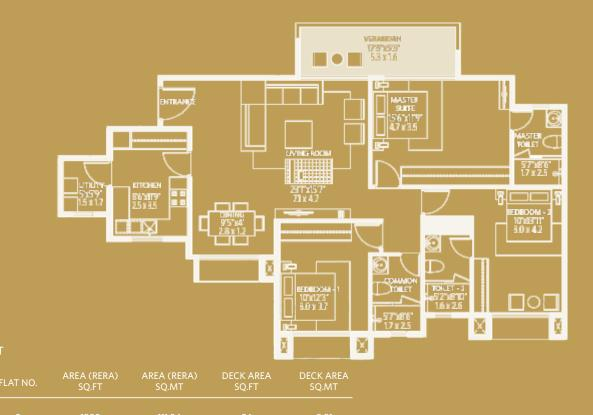
- All internal dimensions for carpet area are from unfinished wall surfaces
 Minor variations up to (+/-) 3% in actual carpet area may occur on account of site conditions/ columns/ finishes.
 In toilets the carpet area is inclusive of ledge wall (if any)





LAKE VERANDAHS

TYPICAL FLOOR

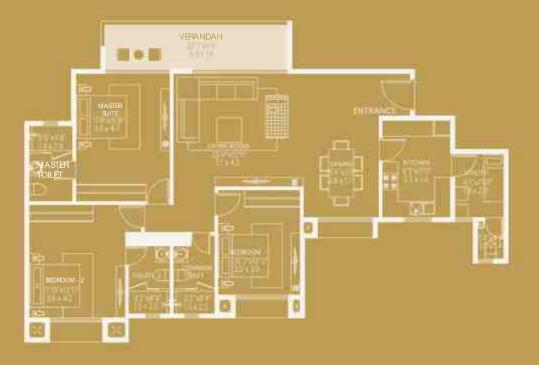


. All internal dimensions for carpet area are from unfinished wall surfaces

2. Minor variations up to (+/-) 3% in actual carpet area may occur on account of site conditions/ columns/ finishes.

3. In toilets the carpet area is inclusive of ledge wall (if any)

4. Conversion 1 Sq.Mt = 10.764 Sq.Ft



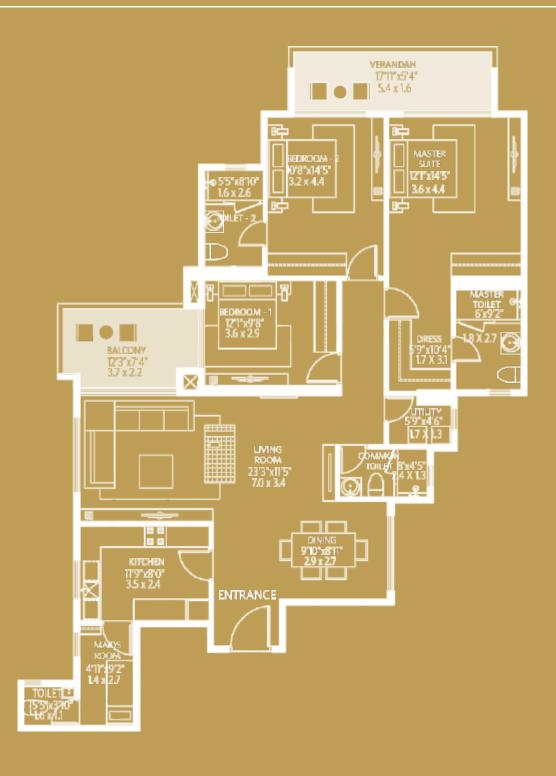
ТҮРЕ	WING	FLAT NO.	AREA (RERA) SQ.FT	AREA (RERA) SQ.MT	DECK AREA SQ.FT	DECK AREA SQ.MT
звнк	A & B		1313	121.98	123	11.42

^{1.} All internal dimensions for carpet area are from unfinished wall surfaces

^{2.} Minor variations up to (+/-) 3% in actual carpet area may occur on account of site conditions/columns/finishes.

^{4.} Conversion 1 Sq.Mt = 10.764 Sq.Ft.

LAKE **VERANDAHS**



ТҮРЕ	WING	FLAT NO.	AREA (RERA) SQ.FT	AREA (RERA) SQ.MT	DECK AREA SQ.FT	DECK AREA SQ.MT
ЗВНК	A & B	1&2	1395	129.95	183	17.00

- All internal dimensions for carpet area are from unfinished wall surfaces
 Minor variations up to (+/-) 3% in actual carpet area may occur on account of site conditions/ columns/ finishes.
 In toilets the carpet area is inclusive of ledge wall (if any)
 Conversion 1 Sq.Mt = 10.764 Sq.Ft.



06/ CLUB MEADOWS

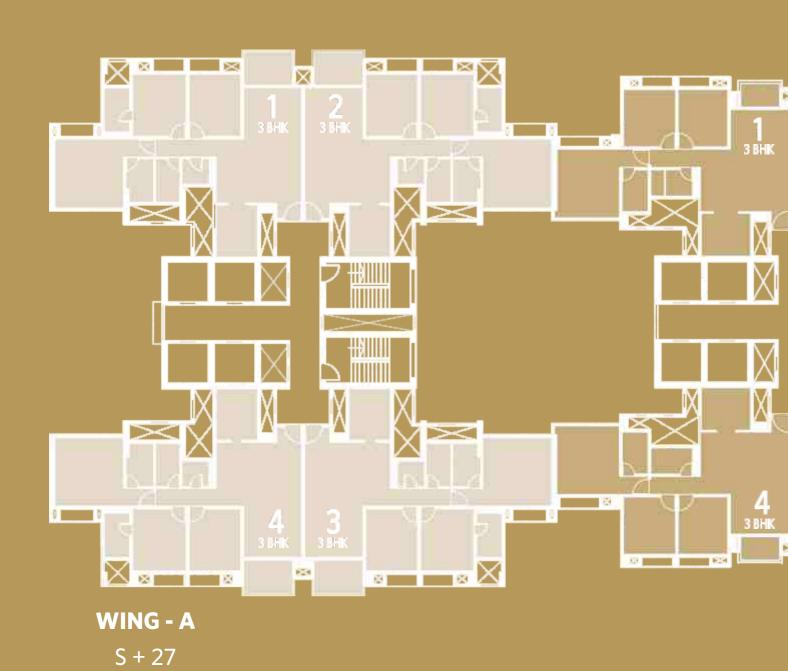


THE UNIQUE LOCATION OF CLUB MEADOWS PROVIDES EASY ACCESS TO RECREATIONAL FACILITIES.

ITS LOCATIONAL ADVANTAGE & LIFESTYLE AMENITIES
CONTINUES TO
ENSURE ITS PLACE
OF PROMINENCE IN
THE COMMUNITY.

CLUB MEADOWS

KEY PLAN: TYPICAL FLOOR



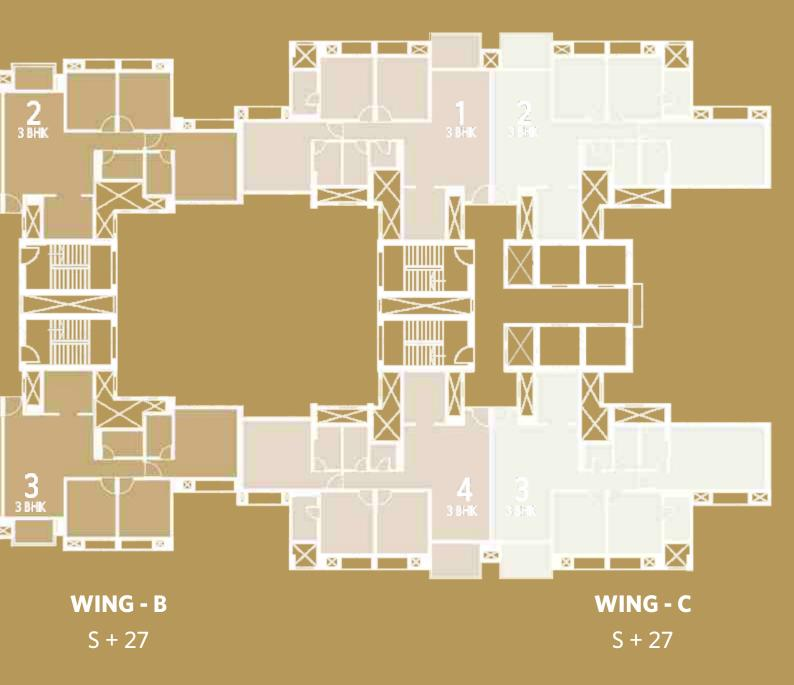
CARPET	ARFA ST	FATFN	1FNT

ТҮРЕ	FLAT NO.	AREA (RERA) SQ.FT	AREA (RERA) SQ.MT	DECK AREA SQ.FT	DECK AREA SQ.MT
ЗВНК	1, 2, 3 & 4	1102	102.37	61	5.66

ТҮРЕ	FLAT NO.	AREA (RERA) SQ.FT	Α
звнк	1.2.3 & 4	940	

- 1. All internal dimensions for carpet area are from unfinished wall surfaces
- 2. Minor variations up to (+/-) 3% in actual carpet area may occur on account of site conditions/columns/finishes.
- 3. In toilets the carpet area is inclusive of ledge wall (if any)
- 4. Conversion 1 Sq.Mt = 10.764 Sq.Ft





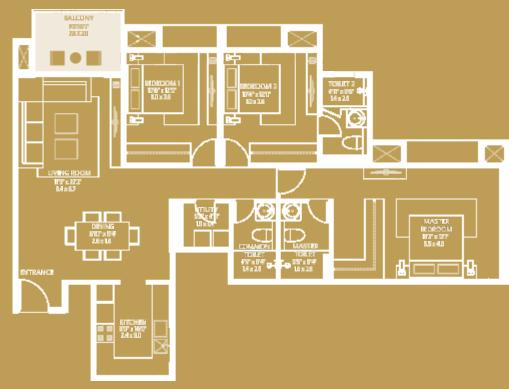
REA (RERA) SQ.MT	DECK AREA SQ.FT	DECK AREA SQ.MT	ТҮРЕ	FLAT NO.	AREA (RERA) SQ.FT	AREA (RERA) SQ.MT	DECK AREA SQ.FT	DECK AREA SQ.MT
87.32	31	2.88	ЗВНК	1&4	1102	102.37	61	5.66
			ЗВНК	2 & 3	1160	107.76	61	5.66

CLUB MEADOWS





CLUB MEADOWS




ТҮРЕ	WING	FLAT NO.	AREA (RERA) SQ.FT	AREA (RERA) SQ.MT	DECK AREA SQ.FT	DECK AREA SQ.MT	
звнк		2 & 3	1160	107.76		5.66	

- TOLUT? COMMON MASTER POLICY OF MASTER POLICY OF

ТҮРЕ	WING	FLAT NO.	AREA (RERA) SQ.FT	AREA (RERA) SQ.MT	DECK AREA SQ.FT	DECK AREA SQ.MT
звнк		2 & 3	1293	120.12	206	19.13







HILL CREST HAS THE ADVANTAGE OF BEING CLOSE PROXIMITY TO PARKS AND SPORTS FACILITIES.

ITS ACCESSIBILITY ENSURES THAT IT IS A HIGHLY SOUGHT AFTER HOME.

HILL CREST

KEY PLAN: TYPICAL FLOOF



WING - A

S + 27

CAR	DFT A	DFA	CTAT	EVIE	NIT.

ТҮРЕ	FLAT NO.	AREA (RERA) SQ.FT	AREA (RERA) SQ.MT	DECK AREA SQ.FT	DECK AREA SQ.MT
звнк	1&2	1435	133.31	217	20.15
звнк	3 & 4	1448	134.52	217	20.15

ТҮРЕ	FLAT NO.	AREA (RERA) SQ.FT	,
звнк	1&2	1276	
ЗВНК	3 & 4	1289	

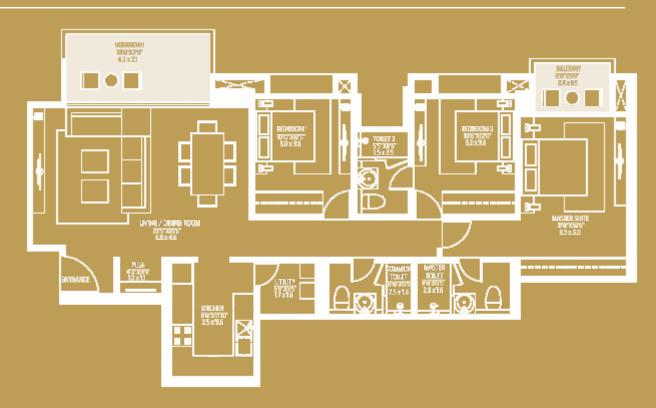
- 1. All internal dimensions for carpet area are from unfinished wall surfaces
- 2. Minor variations up to (+/-) 3% in actual carpet area may occur on account of site conditions/columns/finishes.
- 3. In toilets the carpet area is inclusive of ledge wall (if any)
- 4. Conversion 1 Sa.Mt = 10.764 Sa.Ft.



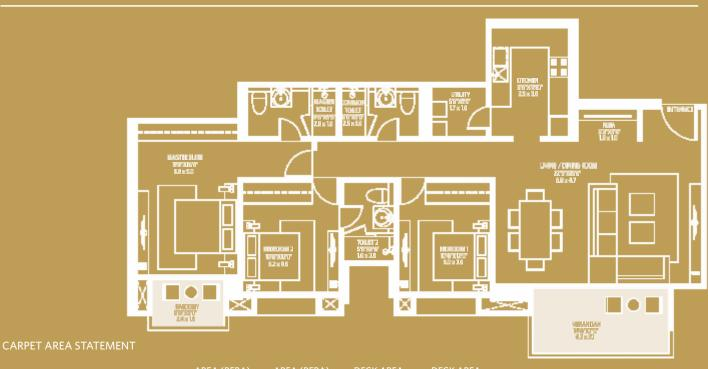


REA (RERA) SQ.MT	DECK AREA SQ.FT	DECK AREA SQ.MT	TYPE	FLAT NO.	AREA (RERA) SQ.FT	AREA (RERA) SQ.MT	DECK AREA SQ.FT	DECK AREA SQ.MT
118.54	142	13.19	ЗВНК	1&2	1435	133.31	217	20.15
119.75	142	13.19	ЗВНК	3 & 4	1448	134.52	217	20.15

HILL

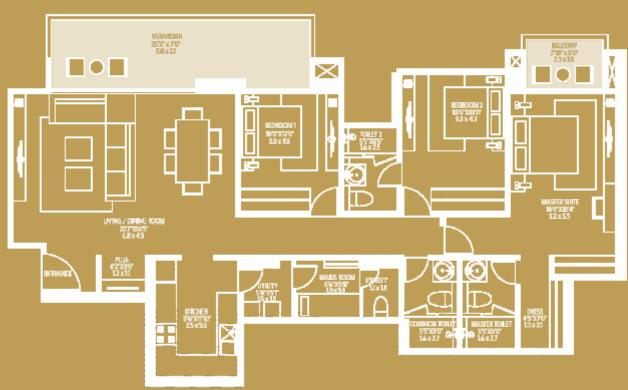


ТҮРЕ	WING	FLAT NO.	AREA (RERA) SQ.FT	AREA (RERA) SQ.MT	DECK AREA SQ.FT	DECK AREA SQ.MT	
звнк		1&2	1276	118.54	142	13.19	



AREA (RERA) SQ.MT DECK AREA SQ.MT


HILL CREST



ТҮРЕ	WING	FLAT NO.	AREA (RERA) SQ.FT	AREA (RERA) SQ.MT	DECK AREA SQ.FT	DECK AREA SQ.MT
ЗВНК	A & C	1&2	1435	133.31	217	20.15

- 9 \times × 1000,0000 2775,70° 5.0 x 21

ТҮРЕ	WING	FLAT NO.	AREA (RERA) SQ.FT	AREA (RERA) SQ.MT	DECK AREA SQ.FT	DECK AREA SQ.MT
ЗВНК	A & C	3 & 4	1448	134.52	217	20.15





QUEENSGATE IS A WELL PLANNED MODERN OFFERING BY THE HOUSE OF HIRANANDANI, WITH A WIDE RANGE OF 1,2 & 3 BHK APARTMENT OPTIONS IT IS LOCATED IN THE CENTER OF WELL PLANNED COMMUNITY.

WITH EASY ACCESSIBILITY AND SCENIC VIEWS QUEENSGATE IS A PERFECT OFFERING FOR NUCLEAR AND LARGE FAMILIES ALIKE.



The above image shown is for reference purpose only

RERA Registration No : PRM/KA/RERA/1251/310/PR/171016/000971

KEY PLAN: TYPICAL FLOOF



WING - C

S + 27

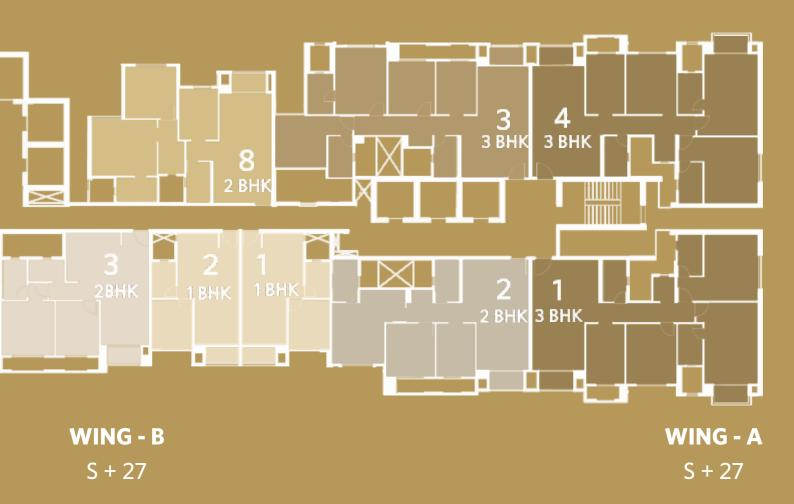
CARPET	ADEA C	$T \wedge T = V$	AENIT.
CARPEI	AKEA 3	IAIEN	ALIN I

ТҮРЕ	FLAT NO.	AREA (RERA) SQ.FT	AREA (RERA) SQ.MT	DECK AREA SQ.FT	DECK AREA SQ.MT
звнк	1&4	1169	109	56	5.20
2BHK	2	848	79	28	2.60
3BHK	3	1038	96	28	2.60

ТҮРЕ	FLAT NO.	AREA (RERA) SQ.FT
1BHK	1,2,5 & 6	402
2BHK	3 & 4	678
2BHK	7 & 8	813

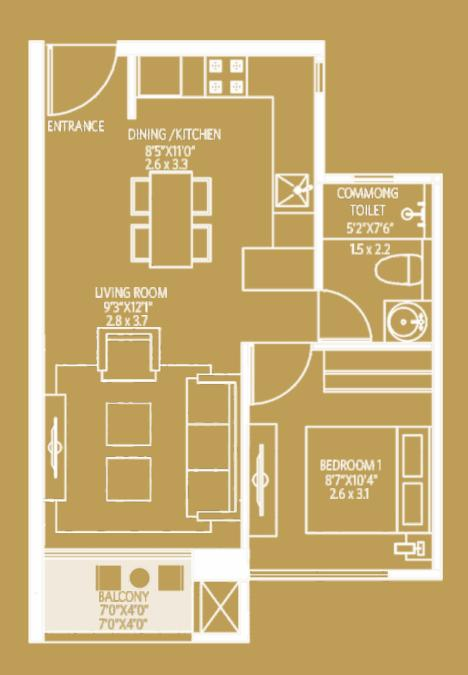
- 1. All internal dimensions for carpet area are from unfinished wall surfaces
- 2. Minor variations up to (+/-) 3% in actual carpet area may occur on account of site conditions/ columns/ finishes.
- 3. In toilets the carpet area is inclusive of ledge wall (if any)
- 4.Conversion 1 Sa.Mt = 10.764 Sa.Ft
- 5. Size of balcony mentioned is including the outer ledge.





AREA (RERA) SQ.MT	DECK AREA SQ.FT	DECK AREA SQ.MT	TYPE	FLAT NO.	AREA (RERA) SQ.FT	AREA (RERA) SQ.MT	DECK AREA SQ.FT	DECK AREA SQ.MT
37	28	2.60	ЗВНК	1&4	1169	109	56	5.20
63	28	2.60	2BHK	2	848	79	28	2.60
76	28	2.60	ЗВНК		1038	96	28	2.60

RERA Registration No: PRM/KA/RERA/1251/310/PR/171016/00097: TYPICAL FLOOR



CARPET AREA STATEMENT

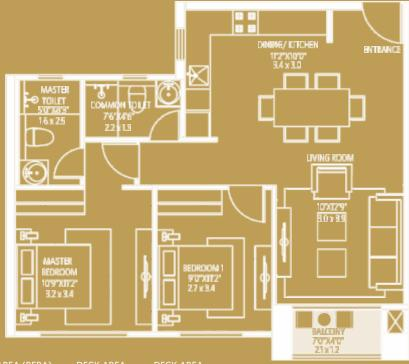
ТҮРЕ	WING	FLAT NO.	AREA (RERA) SQ.FT	AREA (RERA) SQ.MT	DECK AREA SQ.FT	DECK AREA SQ.MT
1BHK	В	1, 2, 5, 6	402	37	28	2.60

^{1.} All internal dimensions for carpet area are from unfinished wall surfaces

5. Size of balcony mentioned is including the outer led

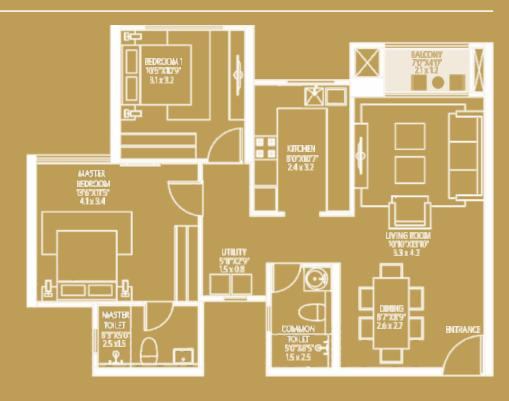
P. Minor variations up to (+/-) 3% in actual carpet area may occur on account of site conditions/ columns/ finishes.

^{4.}Conversion 1 Sq.Mt = 10.764 Sq.Ft.



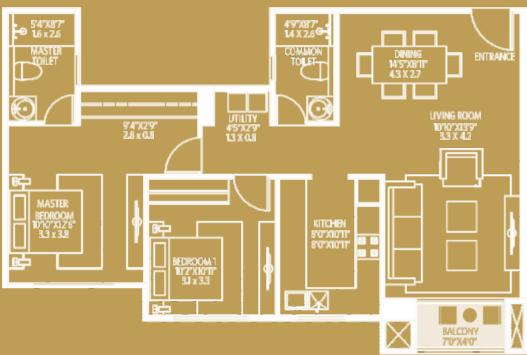
CARPET AREA STATEMENT

TYPE	WING	FLAT NO.	AREA (RERA) SQ.FT	AREA (RERA) SQ.MT	DECK AREA SQ.FT	DECK AREA SQ.MT
2BHK	В	3 & 4	678	63	28	2.60

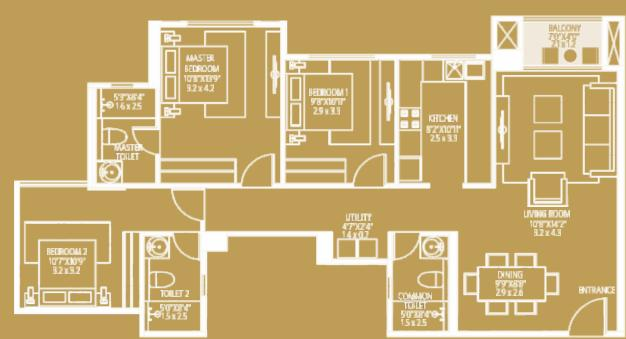


TYPE	WING	FLAT NO.	AREA (RERA) SQ.FT	AREA (RERA) SQ.MT	DECK AREA SQ.FT	DECK AREA SQ.MT	
2BHK		7 & 8	813			2.60	

RERA Registration No : PRM/KA/RERA/1251/310/PR/171016/000971 TYPICAL FLOOR

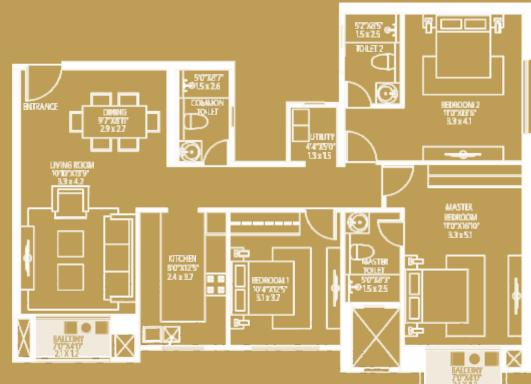


ТҮРЕ	WING	FLAT NO.	AREA (RERA) SQ.FT	AREA (RERA) SQ.MT	DECK AREA SQ.FT	DECK AREA SQ.MT
2BHK	A & C	2	848	79	28	2.60



TYPE	WING	FLAT NO.	AREA (RERA) SQ.FT	AREA (RERA) SQ.MT	DECK AREA SQ.FT	DECK AREA SQ.MT
ЗВНК	A & C		1038	96	28	2.60

RERA Registration No: PRM/KA/RERA/1251/310/PR/171016/000971



TYPE WING FLAT NO. AREA (RERA) AREA (RERA) DECK AREA DECK AREA SQ.FT SQ.MT SQ.FT SQ.MT

- . All internal dimensions for carpet area are from unfinished wall surfaces
- t. All internal differsions for carpet area are from unfinished wall surfaces. 2. Minor variations up to (+/-) 3% in actual carpet area may occur on account of site conditions/ columns/ finishes.
- 3. In toilets the carpet area is inclusive of ledge wall (if any)
- 4. Conversion 1 Sq.Mt = 10.764 Sq.Ft.

 5. Size of balcony mentioned is including the outer ledge



- 1. All internal dimensions for carpet area are from unfinished wall surfaces
- 2. Minor variations up to (+/-) 3% in actual carpet area may occur on account of site conditions/ columns/ finishes.
- 4.Conversion 1 Sq.Mt = 10.764 Sq.Ft.
- 5. Size of balcony mentioned is including the outer ledge

09/ THE CLUB



HOUSE OF HIRANANDANI HAS PUT TOGETHER AN ENVIABLE LIST OF AMENITIES AND RECREATIONAL FACILITIES FOR YOU TO CHOOSE FROM.














House of Hiranandani, 757/B, 100 Feet Road, HAL 2nd Stage, Indiranagar, Bangalore - 38 T: 1800 121 1234 | F: +91 80 4092 9377 | E: bangalore@houseofhiranandani.com | W: www.houseofhiranandani.com

The project has been registered via RERA: Queensgate RERA Registration Number PRM/KA/RERA/1251/310/PR/171016/000971 and the details are available on the website http://rera.karnataka.gov.in/ under registered projects.

Images used for representation only. Standard license purchased from Shutterstock and Getty Images. All images, plans, designs and layout etc. are for indicative and representative purpose only. This brochure is only intended for providing information of the proposed project. The specifications, drawings and designs etc. given in this brochure are subject to modifications/ changes and revisions, etc. As per the statutory requirements, applicable rules and regulations. *Conditions apply. The project is financed by ICICI bank and NOC will be provided on request.