





55 STORIES OF LUXURY







EXPERIENCE LUXURY - EVERY DAY AT POULOMI PALAZZO

Home can now be synonymous with the high life. Every time you enter Poulomi Palazzo, you know that you are living your best life.



55 STORIES OF LUXURY







MAKE A GRAND ENTRANCE – EVERYDAY.

The lush gardens welcome you home. A place of beauty, a joy forever.




EXPERIENTIAL GRANDEUR AND LUXURY – BUILT INTO EVERY INCH.

The Poulomi Palazzo's five floor Lobby is but a hint of the extravagance this property holds. The Lobby space makes a striking first impression, and its Grandeur sets the luxurious tone of the property.














Exercise, Play and Network at Club Palazzo. Equipped with world-class amenities, Club Palazzo houses an all weather jogging track, gym, indoor pool, spa, private dining room, billiards and more..







Relax, Rejuvenate & Revive at Club Palazzo Spa.

Pamper yourself with massages, facials, scrubs, theraphies & treatments. Life is worth living and soaking it all in.



24












THE HIGH LIFE BECKONS

Built to house your dreams and fuel moments of peace, the personal spaces here envelop light from the sun and the stars to create an atmosphere of wellness. All it needs is your sensibilities and insight to make it your own.







EXTRAVAGANCE EVERYWHERE/IN EVERY CORNER.

Indulge yourself in the most sensual baths and stimulating showers. Every detail is imbibed into the aesthetic to ensure that you can always relax and destress.






SITE PLAN

LEGEND

- Entry 1
- 2 Entrance Round About
- 3 7.5mts Wide Driveway
- 4 Tower Drop-off
- 5 Ramp Entry/ Exit
- 6 1.8 mts Wide Pathway 7 Entrance Water Feature
- with Bubblers
- 8 Accent Water Feature with cascade and Fountains
- 9 Play field
- 10 Elderly seating Area
- 11 Seats
- 12 Leisure Walk/ Stepping Stones
- 13 Pavilions
- 14 Palm Court Plaza
- 15 Beach edge
- 16 Kids' Play Zone
- 17 Basketball Play area
- 18 Activity Plaza and Barbeque Zone
- 19 Stepped Seating Planter
- 20 Shaded Walkway
- 21 Amphitheatre/ Stepped Seating
- 22 Performance Area
- 23 Reflexology
- 24 Leisure Lawn
- 25 Cultural Lawn
- 26 Congregation Lawn
- 27 Floor Play Area
- 28 Plaza Areas
- 29 Deck Space
- 30 Garden Entry Water feature
- 31 Seating Alcove 32 Fire tender Greens
- 33 Raised Shaded Deck Space
- 34 Library
- 35 Kids' Play
- 36 Indoor Games Space
- 37 Floor Play area
- 38 Hammock Zone
- 39 Accent Gazebo, seating space
- 40 Exit
- 41 Access to South Gardens
- 42 Feature Walls
- 43 Moon Gates and portals 44 Sculpture Points



CLUB PALAZZO FLOOR PLAN LEVEL - 01





CLUB PALAZZO FLOOR PLAN LEVEL- 02



CLUB PALAZZO FLOOR PLAN LEVEL - 03







0' feet road ∞





0' feet road ∞

FLOOR PLAN - TOWER 1

8100 sq. ft



Outer Ring Road







FLOOR PLAN - TOWER 2 CENTRAL UNIT 6200 sq. ft



OI.

13

(.

 \ge



FLOOR PLAN - TOWER 3 8100 sq. ft




FLOOR PLAN - TOWER 3 South DECK Layout 8100 Sq. Ft

Outer Ring Road



80' feet road



SPECIFICATIONS

PROJECT LEVEL

Super Structure

Non-structural Walls

UNIT LEVEL

RCC "Structural Shear Wall System", designed to withstand wind and sesimic loads as per IS Codes RCC Walls / Block Masonry where required as per design.

DRAWING / LIVING / HOME (DRAWING / LIVING / HOME OFFICE / DINING / / POOJA ROOM		
Floor Imported Marble Flooring as per Design Intent			
Walls	Gypsum Punning + Skim Coat + Acrylic Primer + 2 Coats of Luxury Emulsion Paint of Iow VOC		
MASTER BEDROOM			
Floor	Premium Engineered Wooden Flooring		
Walls	Gypsum Punning + Skim Coat + Acrylic Primer + 2 Coats of Luxury Emulsion Paint of low VOC		

MASTER BEDROOM WALK-IN CLOSET

Floor	Imported Marble Flooring as per Design Intent
Walls	Gypsum Punning + Skim Coat + Acrylic Primer + 2 Coats of Luxury Emulsion Paint of low VOC

MASTER BEDROOM ENSUITE				
Floor	Imported Marble Flooring as per Design Intent			
Walls	Full Height Marble Cladding as per the design intent			
Ceiling	False Ceiling with Gypsum Board MR Grade with Trap Door as per requirement			
Lights	Provision for Lighting as per Design Intent			
Plumbing Fixtures	 - Luxury Collection Plumbing Fixtures from Gessi, V&B, Fantini, Dornbracht, THG or equivalent make as per Design Intent - Fixtures model and finishes as per selection - Sensor based fixtures including EWC, Taps etc. - Low Flow Fixtures 			
Shower Cubicle	Full height shower cubicle with integrated Shower Panel & Rain Shower Head			
Bath Tub / Jacuzzi	- Bath Tub as per Design Intent			
Vanity	Factory Made Fully Integrated Vanity Unit with Mirror, Dual Basin, Cabinet and othe features as per Design Intent			
Ventilation and Exhaust	Ceiling integrated exhaust system with silent dual exhaust fans separate for WC and Shower Cubicle			
OTHER BEDROOMS				
Floor	Premium Laminated Flooring Double Charged Vitrified Tiles			
Walls	Gypsum Punning + Skim Coat + Acrylic Primer + 2 Coats of Luxury Emulsion Paint of			

	OTHER BEDROOM TOILETS	S
	Floor	Large Format Vitrified Tiles of Premium Quality as per Design Inte
	Walls	Full Height Imported Marble Cladding on one wall and remaining Format Vitrified Tiles of Premium Quality as per Design Intent
	Ceiling	False Ceiling with Gypsum Board MR Grade with Trap Door as per
	Lights	Provision for Lighting as per Design Intent
	Plumbing Fixtures	 Luxury Collection Plumbing Fixtures from Gessi, V&B, Fantini, Do THG or equivalent make as per Design Intent Fixtures model and finishes as per selection Low Flow Fixtures
rg.n.n	Shower Cubicle	Full height shower cubicle with integrated Shower Panel & Rain Sh
H-H	Vanity	Factory Made Fully Integrated Vanity Unit with Mirror, Basin, Cabir
	Ventiletien and Exhaust	features as per Design Intent
	Ventilation and Exhaust	Ceiling integrated exhaust system with silent dual exhaust fans se
	POWER ROOM	Langeste d'Mardala, Els scher en seu Descher Laborat
	Floor	Imported Marble Flooring as per Design Intent
	Walls	 Marble Cladding upto 4' as per the design intent Remaing wall area above dado Gypsum Punning + Putty + Acryli Emulsion Paint of low VOC
	Ceiling	False Ceiling with Gypsum Board MR Grade with Trap Door as per r
	Lights	Provision for Lighting as per Design Intent
	Plumbing Fixtures	 Luxury Collection Plumbing Fixtures from Gessi, V&B, Fantini, D THG or equivalent make as per Design Intent Fixtures model and finishes as per selection Sensor based fixtures as per selection Low Flow Fixtures
	Vanity	Factory Made Fully Integrated Vanity Unit with Mirror, Basin, Cab as per Design Intent
	Ventilation and Exhaust	Ceiling integrated silent exhaust system
	KITCHEN (OPEN & DRY)	
	Floor	Imported Marble Flooring as per Design Intent
	Walls	Large format Premium Tiles (Upto Lintel Height) as per Design Ir
	Exhaust	Provision for Exhaust Systems as per Design Intent
	Appliances	Provision of Electrical Sockets
	Sensors	Equipped with sensors to detect Heat & Smoke
	KITCHEN (WET)	
	Floor	Matte Finish Full Body Vitrified Tiles
	Walls	Large format Premium Tiles (Upto Lintel Height) as per Design Ir
	Exhaust	Provision for Exhaust Systems as per Design Intent
w VOC	Appliances	Provision of Electrical Sockets

Equipped with sensors to detect Heat & Smoke

of low VOC

Sensors



itent g walls with Large r requirement

)ornbracht,

Shower Head inet and other

separate for WC and Shower Cubicle



lic Primer + 2 Coats of Luxury

r requirement

, Dornbracht,

abinet and other features



Intent



Intent

UTILITY

Floor Walls

Floor

Walls

Ceiling

Lights

Electrical

Railing / Parapet

Appliances

BALCONY / SI

f-outs	
	Large format vitrified tiles of Matte Finish Wood / Rustic Series
	Exterior Grade Coating as per Design Intent
	False Ceiling with WPC or Metal Ceiling or as per Design Intent
	Provision for Lighting as per Design Intent
	Provision of Electrical Socket (IP67)
	Laminated Glass Railing designed to withstand all loads in accordance with IS Codes and as per Design Intent

- Wall Dadoing using Large Format Tiles as per Design Intent

Provision of Electrical Sockets for Washing Machine / Dishwasher

Matte finish Full Body Vitrified Tiles

Premium Emulsion Paint of low VOC

TERRACE LAWN / DECKING

Floor	As per Landscape Design Intent
Walls	Exterior Grade Coating as per Design Intent
Ceiling	False Ceiling with WPC or Metal Ceiling or as per Design Intent
Lights	Provision for Lighting as per Design Intent
Electrical	Provision of Electrical Socket (IP67) for AV / FTTH etc
Railing / Parapet	Laminated Glass Railing designed to withstand all loads (Wind) in accordance with IS Codes and as per Design Intent.
Plumbing	Provision for Water Drains, Water Connection Points as per Design Intent
DOORS & WINDOWS	
Main Door	- Dimension - 9' Height & 4'6" Width - Factory made doors with reputed brand hardware of Imported or Equivalent make
	- Integrated Soft Autoclosure to prevent door accidents
	- Finish as per Design Intent
Internal Doors	- Dimension - 9' Height & Width as per design
	- Factory made doors with reputed brand hardware of Imported or Equivalent make
	 Integrated Soft Closure to prevent door accidents Finish as per Design Intent
Toilet & Utility Doors	- Dimension - 9' Height & Width as per design
	- Factory made doors with reputed brand hardware of Imported or Equivalent make
	- Finish as per Design Intent
Balcony Doors	- Sliding Folding Doors connecting Living Room & Terrace Lawn / Sit-Out
	 Sliding Doors in bedroom connecting balconies All fenestration framing is reinforced with hurricane bars to withstand wind loads
	accordance with relevant IS Codes
	- Aluminium Powder Coated
	- Integrated Insect Screen

	_	
Κ.	••	
_٢		
\mathbf{H}		

- Remaing wall area above dado Gypsum Punning + Putty + Acrylic Primer + 2 Coats of

	11			
	A	Ι	1	
Τ				Ι
<u> </u>		_	_	-





	 Aluminium Powder Coated Integrated Insect Screen
INTEGRATED SMART BUILDI	NG CONTROL SYSTEMS
FAS / FPS	- Equipped with sensors to detect Heat, Co2 and CO - Sprinklers installed as per Fire Regulations
Access Control	Main Door integrated with Smart Lock & Interactive Security S
LPG	Uninterrupted Reticulated / Piped Gas System Supply with Ga and Auto Shut-O Valves
Indoor Climate Control	Energy Ecient VRV systems with high SEER rating at extra cos
MEP PROVISIONS & AMENITI	ES
WALL FINISHES	
TOWER	
Internal Walls	Gypsum Punning + 2 Coats Putty + Acrylic Primer + 2 Coats of Paint of Iow VOC.
Building Envelope	Exterior Grade paint over texture / Exterior Putty, Glazing/GRC per Elevation Intent.
Entrance Lounge	Structural Glazing with Automatic glass door and canony

- Aluminum Windows

COMMON AREA

Corridor | Staircases

Lift Lobby

Windows

CEILING

COMMON AREA

Arrival Lobby / Lift Lobby Corridor Staircases

- Gypsum Punning + 2 Coats Putty + Acrylic Primer + 2 Coats of Luxury Acrylic Emulsion Paint of low VOC over large fomat tile cladding 4' height Imported Marble / Granite / Lacquered Cladding as per Design Intent.

Designer False Ceiling with Gypsum Board / Metal

Gypsum Punning + 2 Coats Putty + Acrylic Primer + 2 Coats of Luxury Acrylic Emulsion Paint of Iow VOC.

FLOORING

COMMON AREA

Arrival Lobby / Lift Lobby Corridor

Staircases Refugee Area Basements / parking Driveways Ramps

Imported Marble Flooring as per Design Intent

Granite / Natural Stone Double Charged Vitrified Tile / Rustic VDF with marking as per standards Epoxy Coating over VDF VDF / Stamped Concrete / VDF with cobble stone with marking as per standards

- Where required fenestration framing is reinforced with hurricane bars to withstand



ystems s Detection

Luxury Acrylic Emulsion

C/Stone & Green pocket as







MEP PROVISIONS & AMENITIES (SITE / COMMON AREAS)

HVAC		
Electrical (High Side	Centralised Air-Conditioning in Main Lobbies	
Electrical (Low Side)	As per Load Calculation	
Power Back-Up	- Provision of Electrical Sockets in Common Areas as per Electrical Design Intent	
	100% Power Backup using D.G Sets with acoustic enclosure	
PHE	- Hydro-Pneumatic system with 100% treated water. - Separate Municipal water supply to units. - Individual water metering for units.	
Water Supply	- Hydro-Pneumatic Water Supply System - Provision of Central Water Softner	
STP	 Sewage Treatment Plant of adequate capacity as per norms is provided. Treated water from STP will be used for landscaping and flushing purpose. 	
Access Control	 Main Gate & Basement Entry integrated with Smart & Interactive Security Systems including Boom Barriers, Crash Barriers as per design. Separate entry for visitors. Survelliance Cameras covering entire site & common areas. 	
Lighting & Smart Controls	- Provision for Lighting as per Design Intent - Sensor & Timer based lighting control system for entire site & common areas	
EV Charging	Provision for EV charging ports as per Design Intent & Applicable Norms	
BMS	Centralised BMS controls for common MEP services.	
Vertical Transportation	 Energy Ecient High Speed Automatic Passenger Elevators with emergency rescue system of Hitachi / Mitsubishi / Schindlers / Thyssenkrupp or better equivalent make. Bespoke Elevator Car Interiors as per Design Intent. 	
Trac Safety & Control	Providing of trac safety devices like Convex Mirror, Road Studs, Wheel Stopper, Protection Guards, Speed Bumps / Humps etc. as per Trac Safety Plan.	
Parking Capacity	- Parking is provided as per regulatory norms. - Additional parking can be provided as per agreement.	
Communication	Central Communication System App Based	
Water Heater	Energy Ecient Heat Pump Water Heater	
FAS / FPS	 Equipped with sensors to detect Heat. Sprinklers, Hydrants are installed as per Fire Regulations Fire Command Centre is provided for every building as per regulations. 	
Water Softner	Central Gas Bank as per Regulations	
Solid Waste Management	Central Water Softner	
	Garbage Chutes are provided at every floor level and centrally collected	
Car Wash	Car Wash facility is provided	



CLUB PALAZZO AMENITIES

Entrance Lobby

Activity Zone

5 Floor Height Grand Lobby Visitor's Lounge Indoor Badminton Court Squash Court

Swimming Pool Kids Pool Billiards Lounge Table Tennis / Board Games Library/Reading Room / Business/Waiting Lounge Outdoor Gym

Fitness Zone

Techno Gym Yoga / Meditation Hall Dance / Fitness Studio Spa Indoor Jogging / Walking Track

Private Dining Rooms

Conference Room

Banquet Hall / Lawn

Recreation Zone

INFINITY POOL Terrace Pool

Lawn Deck Infinity Pool

Party Deck

Community outdoor amenities

Landscape Feature


Senior Citizen's Zone Amphitheatre Seating Zones Event Lawns / Free Play Lawns Cycling / Walking Track Main Entry Plaza Kids Play Area Medicinal/Herbal Garden Pet Park Sculpture Garden Water Scapes Botanical Garden

Kids Skating Ring Kids Play Area Basket Ball Court

School Bus Waiting Lounge Cab Drop o points

Sports Activity

Facilities





WITHIN 1.5 KM - 3.5 KM RADIUS

Offices

Google Amazon ICICI Wave Rock SEZ Capgemini Cognizant Franklin Templeton Broadcom Microsoft Wipro Infosys US Consulate

Social Infrastructure


Oakridge International School Sreenidhi International School CBIT ISB Gachibowli Stadium P Gopichand Badminton Academy Hyatt Sheraton Hotel Continental Hospital Osman Sagar Lake



25 MINS

Rajiv Gandhi International Airport

Project Developed By:



Member CREDAÎ





Brand



Sales Consultants







Consultants



NANAKRAMGUDA JUNCTION

My Home Avatar

Terminus WestMont

NARSINGI JUNCTION



Rajiv Gandhi International Airport

55 STORIES OF LUXURY

PROJECT RERA NO: P02400004428

NOTE: This brochure is purely a conceptual presentation and not a legal offering. The promoters reserve the right to make changes in elevation, specifications and plans as deemed fit. All renderings, illustrations, pictures, photographs and other graphic representations and references are artist's impression for illustrative purposes only and may be subject to changes and deviation as further required by the developer or required or approved by the authorities.

Contact: +9170 70 70 4444 | E: sales@poulomI.in

