



Prestige Willow Tree

A gracefully planned elegant residential community, where you can rediscover the joy of community living.

451 two and three bedroomhomes, set in six delightfully landscaped acres. Presenting a living environment that is safe and private while yet fostering social interaction and camaraderie.

Located in the well-developed neighbourhood of Vidyaranyapura; every civic amenity and need within ready reach and the airport just a half hour's drive away.

A large, exclusive clubhouse, equipped with a wide and diverse range of the recreational and leisure amenities to ensure that you never have a dull amount.

Read on and discover how a life of grace and elegance can be yours to enjoy in a home that's been crafted with your lifestyle in mind.

RERA: PRM/KA/RERA/1251/309/PR/181204/002195







MASTER PLAN

Legend

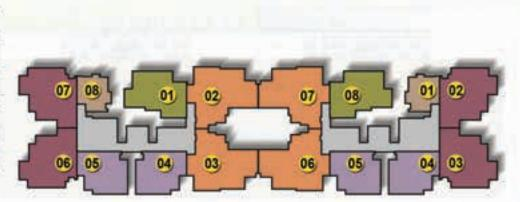
- 01 Entry / Exit
- 02 Ramp
- 03 Visitors Car Parking
- 04 Drop off
- 05 Services
- 06 Transformer Yard
- 07 Cricket Pitch
- 08 Junior National Basket Ball Court
- 09 Multipurpose Play Court
- 10 Outdoor Gym 11 Kids Play Area
- 12 Senior Citizen Park
- 13 Jogging Track
- 14 Swimming Pool 15 Kids Pool
- 16 Party Lawn
- 17 Aroma Garden
- 18 Herbal Garden
- 19 Multipurpose Green
- 20 Floral Seating Court
 21 Plam island with seating pavillion
 22 Information Open Air Theatre
- 23 Pets Corner

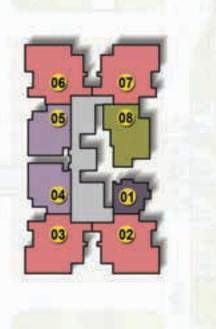


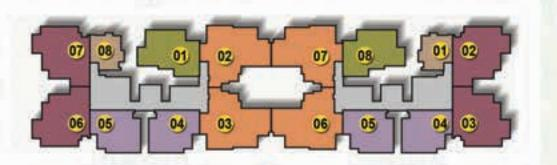


NUMBERING PLAN

Lege	and		Super Buil	It-up Area
reac	ziiu		SQM	SFT
	Type - A	1 Bed Unit	61	661
	Type - B	1 Bed Unit	62	664
	Type - C	2 Bed 2 Toilet Unit	107	1154
	Type - D	3 Bed 2 Toilet	127	1364
	Type - E	3 Bed Unit	148	1596
	Type - F	3 Bed + Maid's Unit	168	1812
	Type - G	3 Bed + Maid's Unit	170	1830
	Type - G1	3 Bed Unit	148	1592







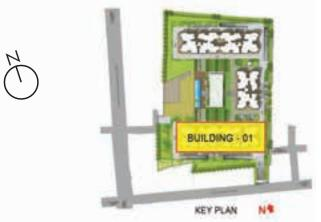




GROUND FLOOR PLAN

BUILDING - 01

Lan	and		Super Bui	It-up Area
Legi	SHU		SQM	SFT
	Type - A	1 Bed Unit	61	661
	Type - 8	1 Bed Unit	62	664
	Type - C	2 Bed 2 Toilet Unit	107	1154
	Type - D	3 Bed 2 Tollet	127	1364
	Type - E	3 Bed Unit	148	1696
	Type - F	3 Bed + Maid's Unit	168	1812
	Type - G	3 Bed + Maid's Unit	176	1830
	Type - G1	3 Bed Unit	148	1592








FIRST FLOOR PLAN BUILDING - 01

Legend			Super Buil	It-up Area
reacun			SQM	SFT
Tyr	pe - A	1 Bird Unit	61	661
Tyr	pe - B	1 Bed Unit	62	664
Tyr	pe-C	2 Bed 2 Toilet Unit	107	1154
	pe - D	3 Sed 2 Toilet	127	1364
	pe - E	3 Bed Unit	148	1006
Ty	pe - F	3 Bed + Maid's Unit	166	1812
Typ	pe - G	3 Bed + Maid's Unit	170	1830
Tyr	pe - Ot	3 Bed Unit	148	1592







TYPICAL FLOOR PLAN BUILDING - 01

lon	end		Super Buil	It-up Area
rea	GHILL	S	SQM	SFT
	Type - A	1 Bed Unit	61	661
	Type - B	1 Bed Unit	62	664
	Type - C	2 Bed 2 Toilet Unit	107	1154
	Type - D	3 Sed 2 Todet	127	1364
	Type - E	3 Bed Unit	148	1596
	Type - F	3 Bed + Maid's Unit	168	1812
	Type - G	3 Bed + Maid's Unit	170	1830
	Type - G1	3 Sed Unit	148	1592



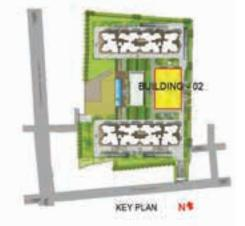


GROUND FLOOR PLAN

BUILDING - 02





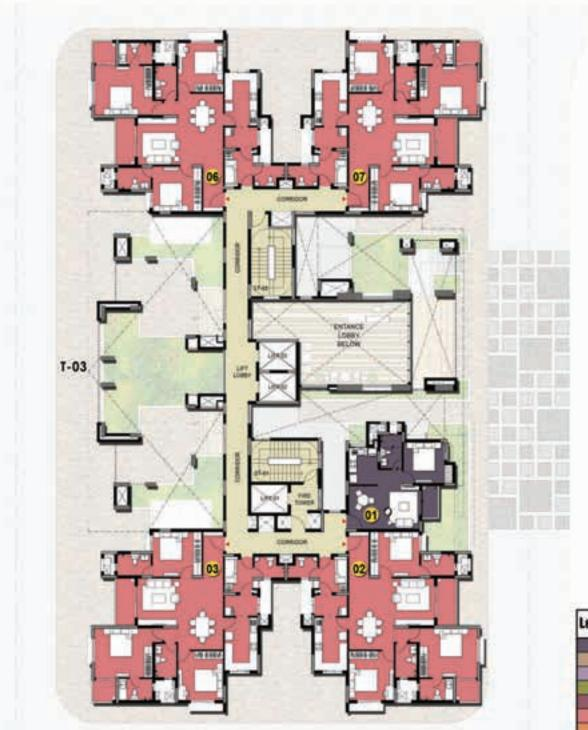


	and		Super Built-up Are	
Legend		SQM	SFT	
	Type - A	1 Bed Unit	61	661
	Type - B	1 Bed Unit	62	664
	Type - C	2 Bed 2 Toilet Unit	107	1154
	Type - D	3 Bed 2 Toilet	127	1364
	Type - E	3 Bed Unit	148	1596
	Type - F	3 Bed + Maid's Unit	166	1812
	Type - G	3 Bed + Maid's Unit	170	1830
	Type - G1	3 Bed Unit	148	1592





FIRST FLOOR PLAN BUILDING - 02





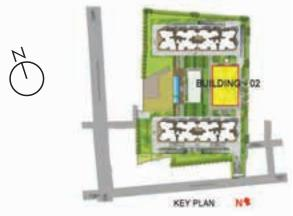


lon	hno		Super Bui	It-up Area
Legend -		SQM	SFT	
	Type - A	1 Red Unit	61	861
	Type - B	1 Sed Unit	62	664
	Type - C	2 Bed 2 Tollet Unit	107	1154
	Type - D	3 Bed 2 Tollet	127	1364
	Type - E	3 Bed Unit	148	1596
	Type - F	3 Bed + Maid's Unit	168	1812
	Type - G	3 Bed + Maid's Unit	170	1830
	Type - Q1	3 Bed Unit	148	1592

TYPICAL FLOOR PLAN

BUILDING - 02





Legend		Super Built-up Ar		
		SQM	SFT	
	Type - A	1 Bed Unit	61	661
	Type - B	1 Bed Unit	62	664
	Type - C	2 Bed 2 Toilet Unit	107	1154
	Type - D	3 Bed 2 Tollet	127	1364
	Type - E	3 Bed Unit	148.	1596
	Type - F	3 Bed + Malef's Unit.	168	1812
	Type - G	3 Bed + Maid's Unit	170	1830
	Type - G1	3 Bed Unit	148	1592



EXTERIOR VIEW



GROUND FLOOR PLAN BUILDING - 03

Lege	and		Super Bui	t-up Area
reac	iiu		SQM	SFT
	Type - A	1 Sed Unit	61	661
	Type - II.	1 Bed Unit	62	664
	Type - C	2 Bed 2 Toilet Unit	107	1154
	Type - D	3 Bed 2 Toilet	127	1364
	Type - E	3 Bed Unit	148	1596
	Type - F	3 Bed + Maid's Unit	168	1812
	Type - G	3 Bed + Main's Unit	170	1830
	Type - G1	3 Bed Unit	148	1592







FIRST FLOOR PLAN BUILDING - 03

Lege	had		Super Bui	t-up Area
read	enu .		SQM	SFT
	Type - A	1 Bed Unit	61	861
	Type - B	1 Bed Unit	62	664
	Type - C	2 Bed 2 Toilet Unit	107	1154
	Type - D	3 Bed 2 Tollet	127	1384
	Type - E	3 Bed Unit	548	1596
	Type - F	3 fied + Maid's Unit	168	1812
	Type - G	3 Bed + Maid's Unit	170	1830
	Type - G1	3 Bed Unit	148	1592











TYPICAL FLOOR PLAN BUILDING - 03

Lege	had		Super Bui	It-up Area
rege	-mu		SQM	SFT
	Type - A	1 Bed Unit	61	861
	Type - B	1 Bed Unit	62	664
	Type - C	2 Bed 2 Toilet Unit	907	1154
	Type - D	3 Bed 2 Tollet	127	1384
	Type - E	3 Bed Unit	140	1596
	Type - F	3 Bled + Maid's Unit	168	1812
	Type - G	3 Bed + Maid's Unit	570	1830
	Type - G1	3 Bed Unit	148	1592

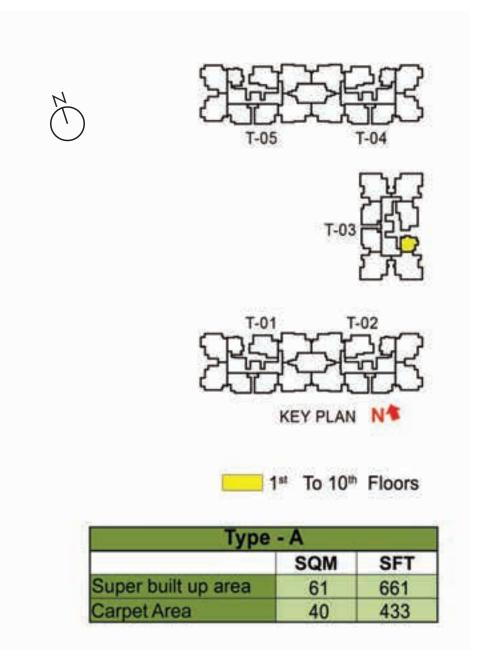






TYPE A 1 BED UNIT







LIVING ROOM

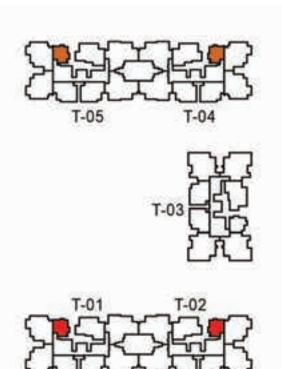




1 BED UNIT







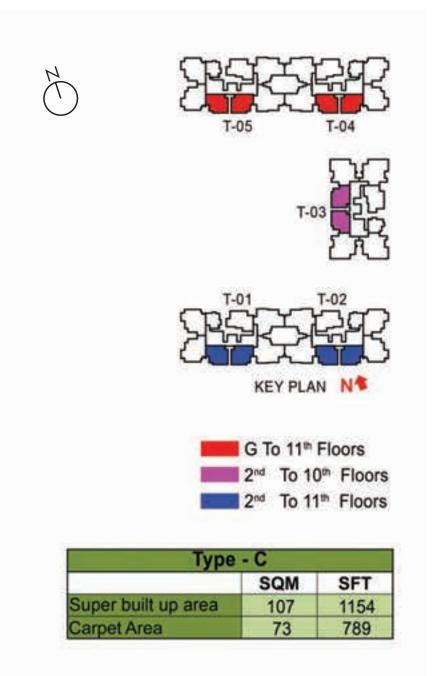


KEY PLAN N

Type - B		
	SQM	SFT
Super built up area	62	664
Carpet Area	41	438

TYPE C 2 BED UNIT



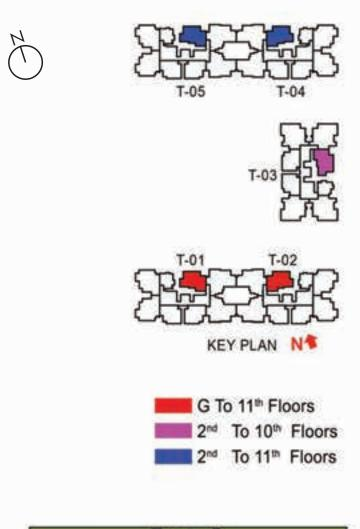






TYPE D 3 BED 2 TOILET UNIT





Type - D		
	SQM	SFT
Super built up area	127	1364
Carpet Area	88	950

TVDE E


TYPE E 3 BED UNIT



SFT

1596

1108



TVPE E

TYPE F
3 BED + MAID'S UNIT



TYPE G 3 BED + MAID'S UNIT

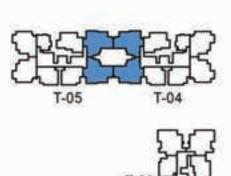


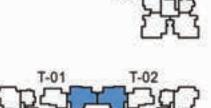




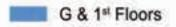
TYPE G1 3 BED












Type - G1			
000	SQM	SFT	
Super built up area	148	1592	
Carpet Area	101	1090	



CLUB HOUSE GROUND FLOOR PLAN





Key Plan

Legend

01-Entry

02-Reception/ Waiting Lounge

03-Lift Lobby

04-H. Ramp

05-Landscape Area

06-Pre Function

07-Party Hall

08-Party Lawn

09-Hand Wash

10-Pontry

11-Table Tennis

12-A.V Room

13-Gents Toilet

14-Ladies Toilet

15-Pool Deck

16-Swimming pool

17-Landscape court

18-H.Toilet

19-Store

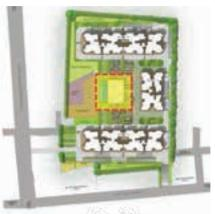
20- Change Rooms

21- Kids Pool

22-Services

CLUB HOUSE FIRST FLOOR PLAN





Key Plan

Legend

01-Badminton Court
02-Indoor Games
03-Reception/ Waiting Lounge
04-Gymnasium
05-Healthclub Ladies
06-Healthclub Gents



CLUBHOUSE VIEW






CLUBHOUSE VIEW





CLUB HOUSE TERRACE FLOOR PLAN





Key Plan



CLUBHOUSE VIEW



NIGHT VIEW







Prestige Estates Projects Ltd.

The Falcon House, No.1, Main Guard Cross Road, Bengaluru-560 001, Ph: 080 - 25591080, Fax: 080 - 25591945, E-mail: properties@vsnl.com www.prestigeconstructions.com.



Like us on Facebook • Follow Us on Twitter • Make sure you visit The Falcon Blog for the latest at Prestige.

New York Sales Center: Indehaus, www.indehaus.com

• Bengaluru • Chennai • Goa • Hyderabad • Kochi • Mangaluru • Mysuru

This brochure is conceptual and has been prepared based on the inputs provided by the Project Architect, this may vary during execution, the Promoter reserves the right to change, alter, add or delete any of the specifications mentioned herein based on site conditions and construction exigencies without prior permission or notice. The external color schemes and detailing of landscape may vary as may be suggested by the Architect considering the site conditions.

The furniture shown in the plans is only for the purpose of illustrating a possible layout and does not form a part of the offering or specifications. All Apartment interior views do not depict the standard wall, color & ceiling finishes which are not part of the offering.

Further, the dimensions mentioned do not consider the plastering thickness and there could be marginal variation in carpet areas.