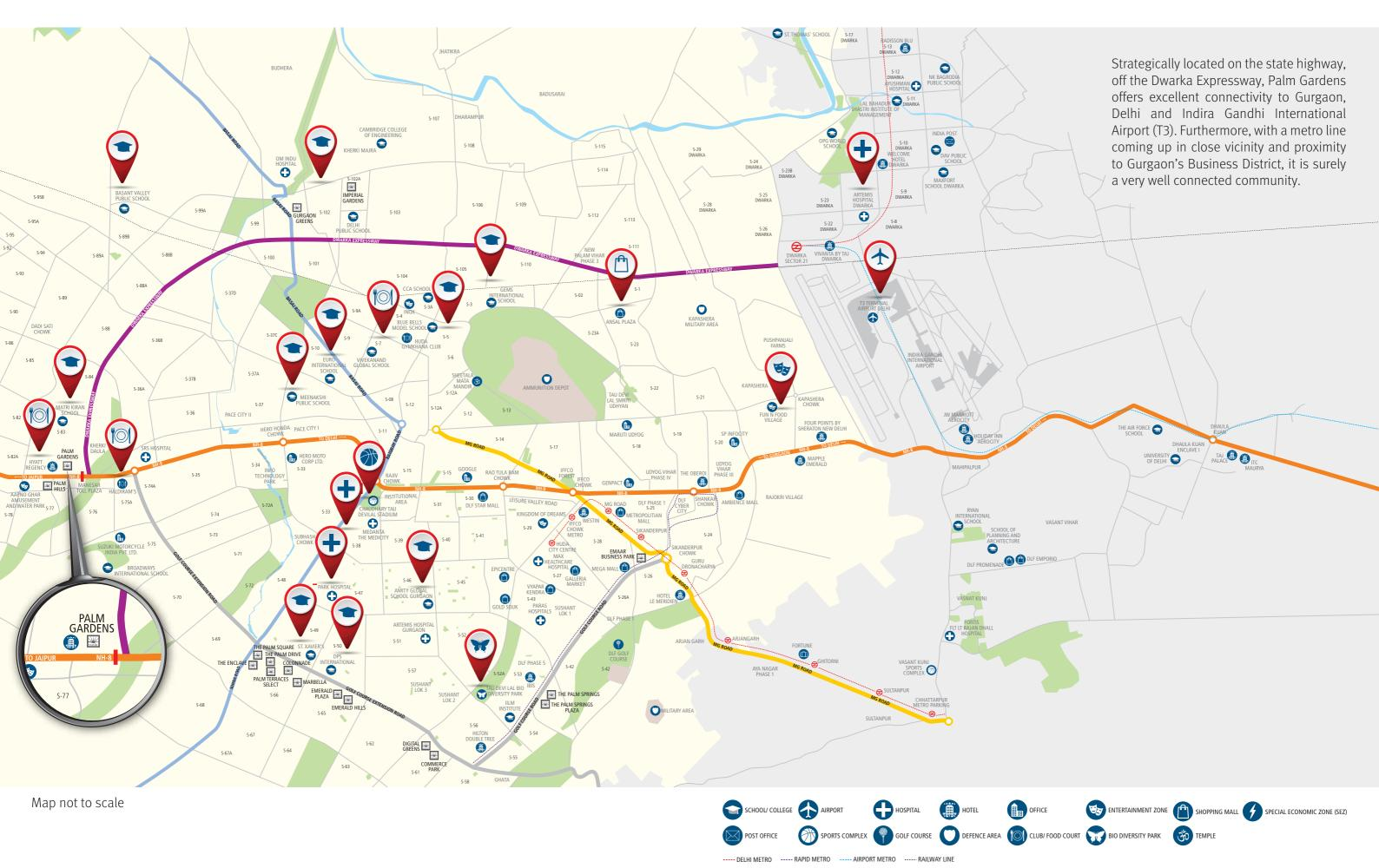





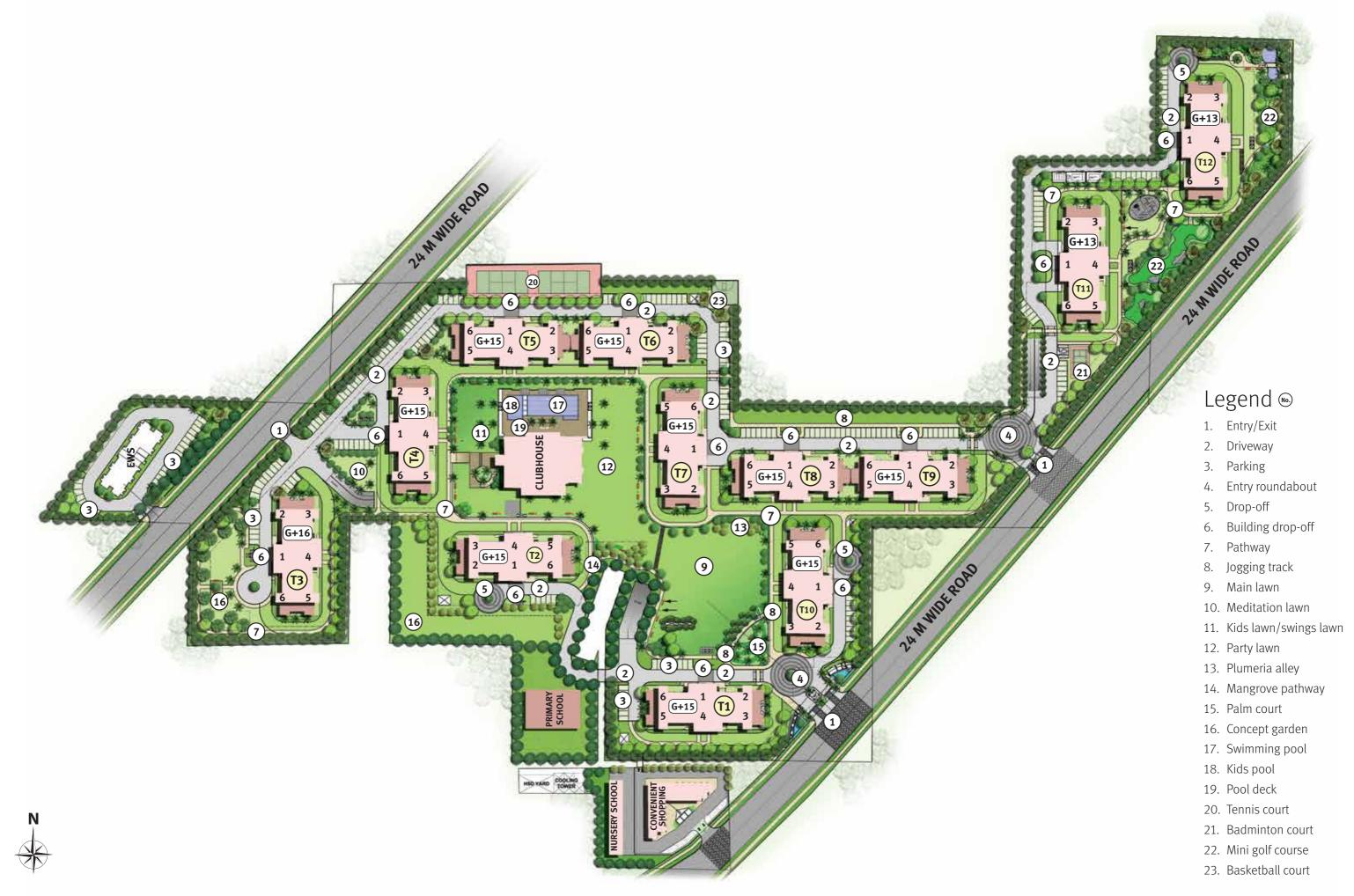
Artistic Impression











PENTHOUSE-DUPLEX APARTMENT – LOWER LEVEL FLOOR PLAN – TYPE A

5 Bedroom + 6 Bathroom + Lounge + S. Room

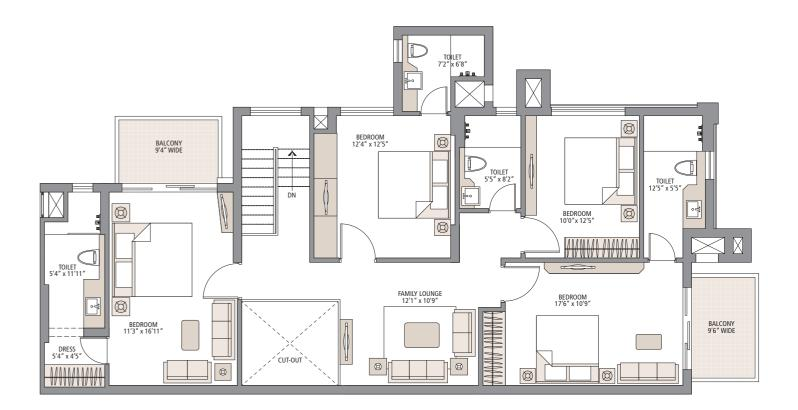
Saleable Area: 348 sq. mtr. (3,750 sq. ft.) Carpet Area: 227 sq. mtr. (2,440 sq. ft.) Balcony Area: 29 sq. mtr. (313 sq. ft.)

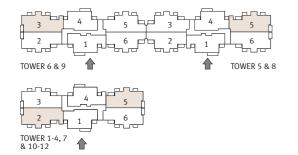
BALCONY 9'4' WIDE 9'4' WIDE 1001 x 12'9' x 12'10' DINNIG 19'0' x 10'9' BETRANCE 1000 BALCONY 9'6' WIDE 1000 BALCONY 1000 BA

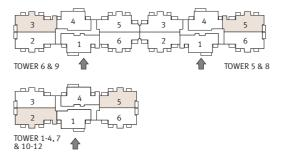
PENTHOUSE-DUPLEX APARTMENT – UPPER LEVEL FLOOR PLAN – TYPE A

5 Bedroom + 6 Bathroom + Lounge + S. Room

Saleable Area: 348 sq. mtr. (3,750 sq. ft.) Carpet Area: 227 sq. mtr. (2,440 sq. ft.) Balcony Area: 29 sq. mtr. (313 sq. ft.)







PENTHOUSE-DUPLEX APARTMENT – LOWER LEVEL FLOOR PLAN – TYPE B

5 Bedroom + 6 Bathroom + Lounge + S. Room

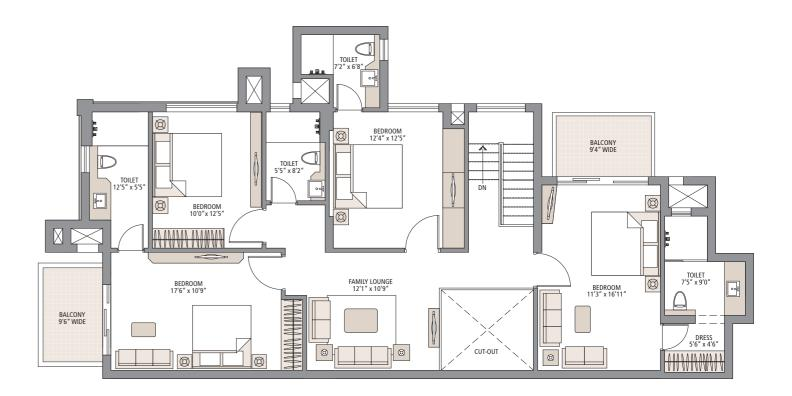
Saleable Area: 348 sq. mtr. (3,750 sq. ft.) Carpet Area: 226 sq. mtr. (2,433 sq. ft.) Balcony Area: 29 sq. mtr. (313 sq. ft.)

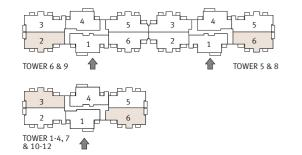
BALCONY DOIST 103' x 68' DOIST 103' x 68' DOIST 107' x 129' DINING 127' x 129' LOUNGE 1010' x 1611' BALCONY 96' WIDE 1010' x 1611' BALCONY 1010' x 1611'

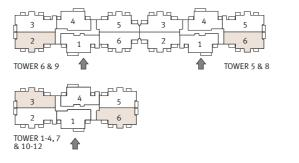
PENTHOUSE-DUPLEX APARTMENT – UPPER LEVEL FLOOR PLAN – TYPE B

5 Bedroom + 6 Bathroom + Lounge + S. Room

Saleable Area: 348 sq. mtr. (3,750 sq. ft.) Carpet Area: 226 sq. mtr. (2,433 sq. ft.) Balcony Area: 29 sq. mtr. (313 sq. ft.)



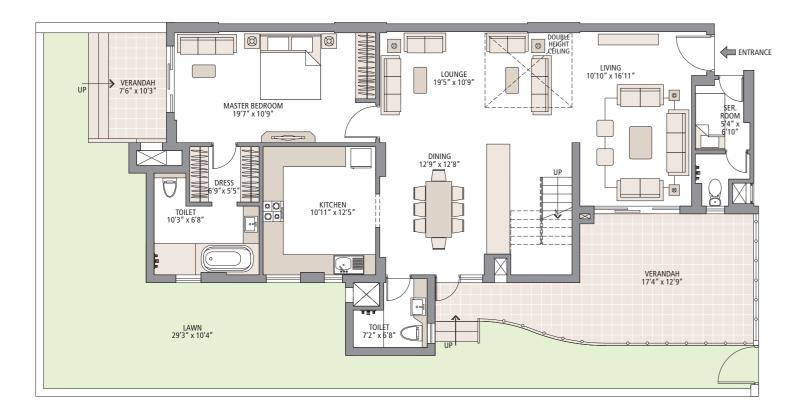




GROUND FLOOR DUPLEX APARTMENT – GROUND LEVEL FLOOR PLAN – TYPE 1A

5 Bedroom + 6 Bathroom + Lounge + S. Room

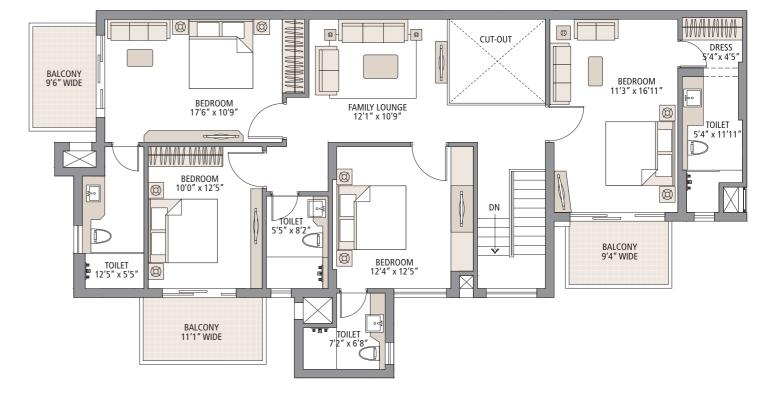
Saleable Area: 348 sq. mtr. (3,750 sq. ft.) Carpet Area: 226 sq. mtr. (2,437 sq. ft.) Verandah Area: 32 sq. mtr. (347 sq. ft.) Balcony Area: 16 sq. mtr. (177 sq. ft.)

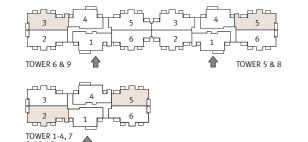


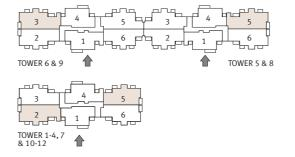
GROUND FLOOR DUPLEX APARTMENT – UPPER LEVEL FLOOR PLAN – TYPE 1B

5 Bedroom + 6 Bathroom + Lounge + S. Room

Saleable Area: 348 sq. mtr. (3,750 sq. ft.) Carpet Area: 226 sq. mtr. (2,437 sq. ft.) Verandah Area: 32 sq. mtr. (347 sq. ft.) Balcony Area: 16 sq. mtr. (177 sq. ft.)







GROUND FLOOR DUPLEX APARTMENT - GROUND LEVEL FLOOR PLAN - TYPE 2A

5 Bedroom + 6 Bathroom + Lounge + S. Room

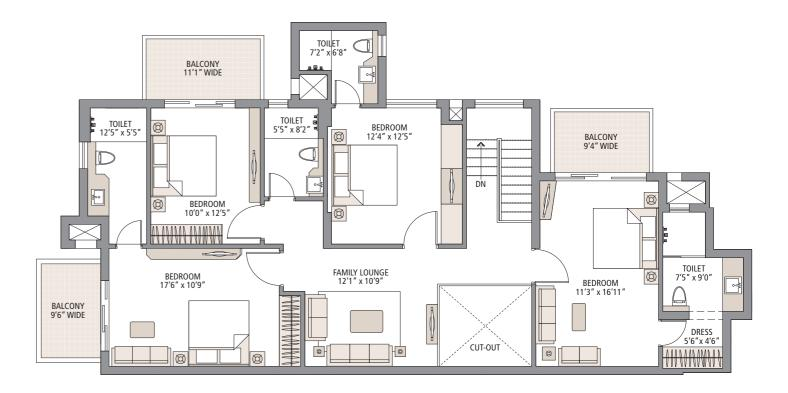
Saleable Area: 348 sq. mtr. (3,750 sq. ft.) Carpet Area: 226 sq. mtr. (2,437 sq. ft.) Verandah Area: 32 sq. mtr. (314 sq. ft.) Balcony Area: 16 sq. mtr. (177 sq. ft.)

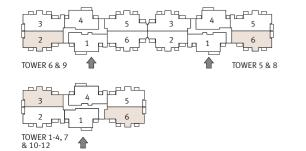
DINING 127" x 129" WEANDAH 1011" x 125" DINING 127" x 129" LOUNGE 103" x 57" WEANDAH 1010" x 1611" LOUNGE 1010" x 1611"

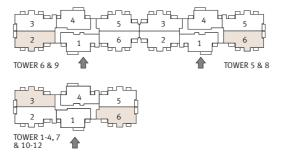
GROUND FLOOR DUPLEX APARTMENT – UPPER LEVEL FLOOR PLAN – TYPE 2B

5 Bedroom + 6 Bathroom + Lounge + S. Room

Saleable Area: 348 sq. mtr. (3,750 sq. ft.) Carpet Area: 226 sq. mtr. (2,434 sq. ft.) Verandah Area: 32 sq. mtr. (314 sq. ft.) Balcony Area: 16 sq. mtr. (177 sq. ft.)







TYPICAL FLOOR PLAN - TYPE 1E

3 Bedroom + 3 Bathroom + Lounge + S. Room

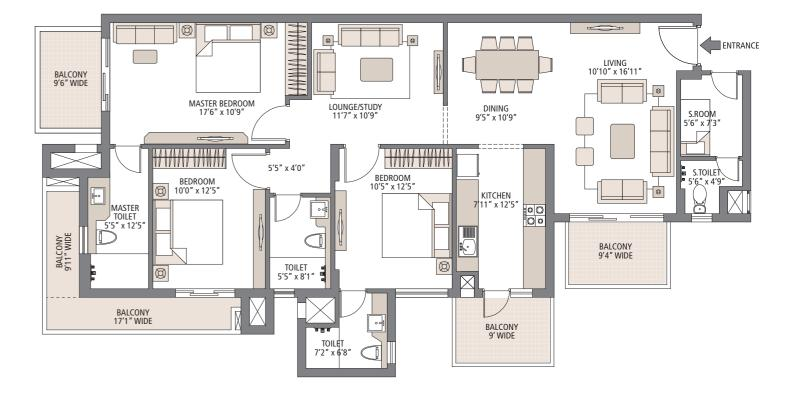
Saleable Area: 177sq. mtr. (1,900 sq. ft.) Carpet Area: 116 sq. mtr. (1,248 sq. ft.) Balcony Area: 16 sq. mtr. (168 sq. ft.)

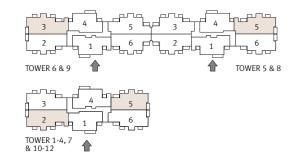
0 ENTRANCE LIVING 10'10" x 16'11" BALCONY 9'6" WIDE MASTER BEDROOM 17'6" x 10'9" LOUNGE/STUDY 11'7" x 10'9" 5′5″ x 4′0″ S.TOILET BEDROOM 10'0" x 12'5" BEDROOM KITCHEN MASTER TOILET 5'6" x 12'5' TOILET 35'5" x 8'1" **BALCONY** BALCONY 9' WIDE

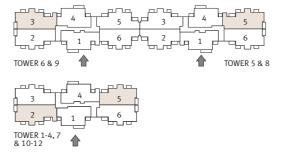
TYPICAL FLOOR PLAN - TYPE 1F

3 Bedroom + 3 Toilet + Lounge + S. Room

Saleable Area: 181 sq. mtr. (1,950 sq. ft.) Carpet Area: 116 sq. mtr. (1,248 sq. ft.) Balcony Area: 24 sq. mtr. (257 sq. ft.)







TYPICAL FLOOR PLAN - TYPE 1G

3 Bedroom + 3 Toilet + Lounge + S. Room

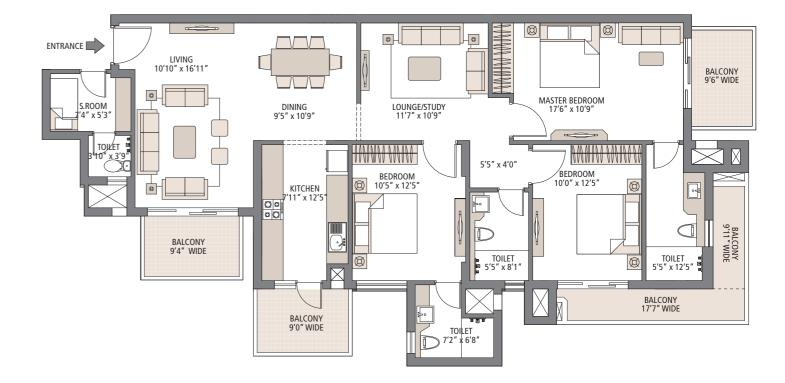
Saleable Area: 177sq. mtr. (1,900 sq. ft.) Carpet Area: 115 sq. mtr. (1,240 sq. ft.) Balcony Area: 16 sq. mtr. (168 sq. ft.)

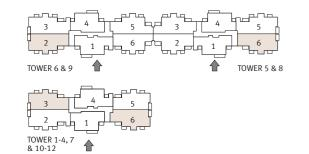
ENTRANCE LIVING 10'10" x 16'11" BALCONY 9'6" WIDE MASTER BEDROOM 17'6" x 10'9" DINING 9'5" x 10'9" LOUNGE/STUDY 1" x 5'3' 11'7" x 10'9" 5'5" x 4'0" BEDROOM 10'5" x 12'5" BEDROOM 10'0" x 12'5" KITCHEN 7'11" x 12'5" BALCONY 9'4" WIDE TOILET 5'5" x 12'5" @ TOILET 5'5" x 8'1" BALCONY 9'0" WIDE

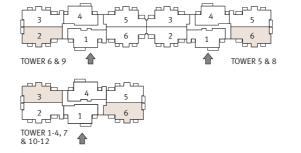
TYPICAL FLOOR PLAN - TYPE 1H

3 Bedroom + 3 Bathroom + Lounge + S. Room

Saleable Area: 181 sq. mtr. (1,950 sq. ft.) Carpet Area: 115 sq. mtr. (1,240 sq. ft.) Balcony Area: 24 sq. mtr. (257 sq. ft.)



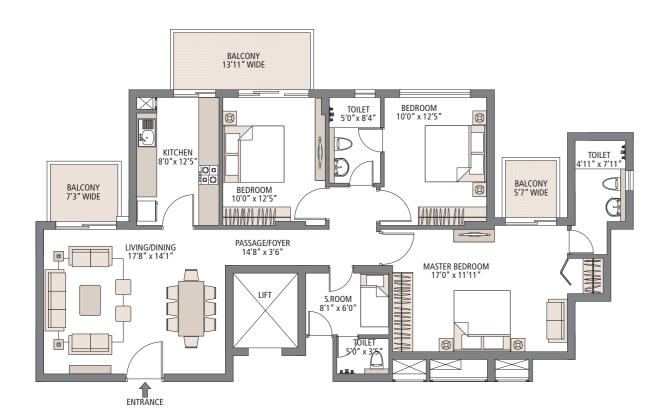


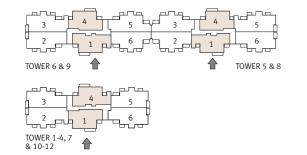


TYPICAL FLOOR PLAN - TYPE 2

3 Bedroom + 2 Toilet + S. Room


Saleable Area: 160 sq. mtr. (1,720 sq. ft.) Carpet Area: 102 sq. mtr. (1,096 sq. ft.) Balcony Area: 15 sq. mtr. (159 sq. ft.)





In the interest of maintaining high standards, all floor plans, layout plans, areas, dimensions and specifications mentioned are indicative and are subject to change as decided by the company or by any competent authority. Soft furnishing, cupboards, kitchen cabinets, furniture and gadgets are not part of the offering. All dimensions are from Masonry to Masonry. 1 sq. mtr. = 1.196 sq. yds. & 1 sq. mtr. = 10.764 sq. ft.

Project Update



Specifications



Living Room/Dining/Lobby/Family Room

- Oil bound distemper (Walls)
- Oil bound distemper (Ceiling)
- Vitrified tile (Flooring)
- External windows UPVC/powder coated aluminium
- Entrance door Seasoned hardwood frames with European style moulded shutter
- Internal door Seasoned hardwood frames with flush shutters/moulded skin door
- External doors UPVC
- Modular switches

Master Bedroom

- Oil bound distemper (Walls)
- Oil bound distemper (Ceiling)
- Laminated wooden flooring
- External windows UPVC/powder coated aluminium
- Internal door Seasoned hardwood frames with flush shutters/moulded skin door
- External doors UPVC
- Modular switches

Master Toilet

- Combination of vitrified tiles and oil bound distemper (Walls)
- Oil bound distemper (Ceiling)
- Vitrified tile (Flooring)
- External windows UPVC/powder coated aluminium
- Internal door Seasoned hardwood frames with flush shutters/moulded skin door
- CP fittings, white Chinaware fixtures
- Modular switches

Servant/Utility Room

- Oil bound distemper (Walls)
- Oil bound distemper (Ceiling)
- Ceramic tiles (Flooring)
- Internal door Flush shutters/moulded skin door

Other Amenities

- Reserved car park
- Generator back-up of 5 kva per apartment for simplex and 10 kva for duplex
- Central green having kids' play area with tot-lots, seesaws and baby slides
- Perimeter security



Kitchen

- Combination of tiles and oil bound distemper (Walls)
- Oil bound distemper (Ceiling)
- Vitrified tile (Flooring)
- External windows UPVC/powder coated aluminium
- Internal door Seasoned hardwood frames with flush shutters/moulded skin door
- External doors UPVC
- Granite counter top, stainless steel single drain board sink with CP fittings
- Modular switches

Other Bedroom(s)

- Oil bound distemper (Walls)
- Oil bound distemper (Ceiling)
- Laminated wooden flooring
- External windows UPVC/powder coated aluminium
- Internal door Seasoned hardwood frames with flush shutters/moulded skin door
- External doors UPVC
- Modular switches

Other Toilets

- Combination of vitrified tiles and oil bound distemper (Walls)
- Oil bound distemper (Ceiling)
- Vitrified tile (Flooring)
- External windows UPVC/powder coated aluminium
- Internal door Seasoned hardwood frames with flush shutters/moulded skin door
- CP fittings, white Chinaware fixtures
- Modular switches

Balconies and Terraces

- Weather proof paint (Walls)
- Weather proof paint (Ceiling)
- Anti skid tiles flooring
- External windows UPVC/powder coated aluminium
- External doors UPVC

Recreational/Sports Facilities

 Clubhouse with fully equipped gym, 3km of jogging track, swimming pool with kids splash pool, outdoor gym area, mini golf course, tennis, badminton and basketball courts.

