



Corporate Office: Empire Maitri Flora Constructions LLP, 1201/1202, 12th Floor, Excel Plaza, Building No. 7, Near Durga Parmeshwari Mandir, 90 Feet Road, Ghatkopar (E), Mumbai - 400 075. Email - office.emfcl@gmail.com.

Site Address: The Legend, Building No. 193 - 194, Pantnagar, Ghatkopar-East, Mumbai - 400 075.

CONTACT: 93213 23855 | 90763 23855 • info@emfgroup.in • www.emfgroup.in

Liasoning Architect:

Design Architect:

RCC Consultant:

Legal Advisor: Architect Lokhandwalla F. T. Samishthi Techno Services Consultants LLP | | B Laalwani & Co

MAHARERA NO-**P51800051126** nttp://maharera.mahaonline.gov.in



Note: This brochure is purely conceptual and is not a legal offering, not will it be a part of any binding agreement. All furnishing shown on all floor plans are for illustrative purpose only. The Developer reserves the sole rights to amend number of floors, number of units, layout, plans, elevation, colour schemes, specifications and amenities etc, without prior notice. All dimensions are approximate and subject to construction variances and approvals.



SERENE LIVING IN A CENTRAL LOCATION



CONNECTIVITY & CONVENIENCES ARE EXCELLENT

BEST IN CLASS CONSTRUCTION **QUALITY**

MAKE MEMORIES WITH EVERY AMENITY







LIVE IN AN ENVIRONMENT
WHERE EACH ELEMENT
HAS BEEN HAND PICKED
JUST FOR YOU

15S TOREY TOWER
WITH 2 PODIUMS FLOOR
SHOWCASES

LUXURIOUS

2 & 3 BHK APARTMENTS

WITH MODERN AMENITIES



THE ECHOING
VIBRATIONS OF THE
ARTFUL DESIGNS

LUXURIOUS ENTRANCE LOBBY







Typical Basement Floor Plan



6M WIDE ROAD

ENTRY TO CARLIFT

EXIT FROM CARLIFT

EXIT

ENTRY

EXISTING ROAD





B | WING

3 | 3 BHK RERA CARPET 936 sq. ft.

4 | 3 BHK RERA CARPET 936 sq. ft.



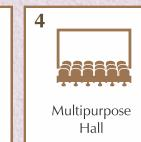
























3rd Floor Plan Amenity Floor Plan

A WING | RERA CARPET 707 sq. ft.



A WING | RERA CARPET 936 sq. ft.

B WING | RERA CARPET 936 sq. ft.

A | WING

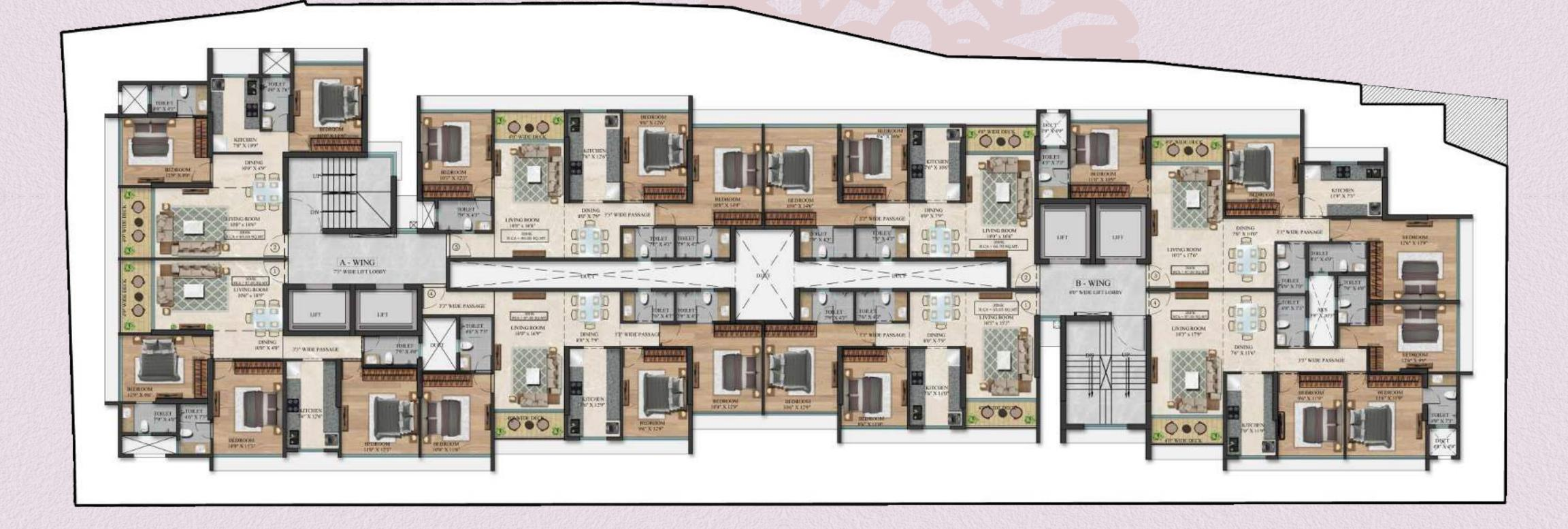
- 1 | 3 BHK RERA CARPET 936 sq. ft.
- 2 | 2 BHK RERA CARPET 707 sq. ft.
- 3 | 3 BHK RERA CARPET 947 sq. ft.
- 4 | 3 BHK RERA CARPET 936 sq. ft.

B | WING

- 1 | 2 BHK RERA CARPET 707 sq. ft.
- 2 | 2 BHK RERA CARPET 718 sq. ft.
- 3 | 3 BHK RERA CARPET 936 sq. ft.
- 4 | 3 BHK RERA CARPET 936 sq. ft.



4th to 7th and 9th to 15th Floor Plan





APARTMENTS THAT REDEFINE THE LANGUAGE OF LUXURY





2 BHK UNIT PLAN

A WING | 2 BHK RERA CARPET 707 sq. ft.

3 BHK UNIT PLAN

B WING | 3 BHK RERA CARPET 938 sq. ft.

- A | WING
- 2 | 2 BHK RERA CARPET 707 sq. ft.
- 3 | 3 BHK RERA CARPET 947 sq. ft.



- 2 | 2 BHK RERA CARPET 718 sq. ft.
- 3 | 3 BHK RERA CARPET 936 sq. ft.
- 4 | 3 BHK RERA CARPET 936 sq. ft.



Floor Plan Refuge Plan





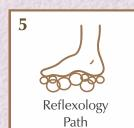



















Terrace Floor Plan
































A PERFECTLY SELECTED LOCATION FOR A PICTURESQUE LIFE

Reside at the nexus of connectivity where all desires are blissfully reachable via rail, metro, road or even the airport. Every part of Mumbai city is easily accessible to its remotest corner from THE LEGEND

Its proximity to the Eastern Express Highway,
Ghatkopar-Andheri Link Road, M. G. Road and
Chhatrapati Shivaji Maharaj International Airport give
a smooth ride to life. Vidyavihar station,
Ghatkopar East and West stations are just a stone's throw away.
THE LEGEND is also strategically located close to malls, multiplexes,
Jain Mandir, Jain Upashray, several hospitals,
schools and colleges. Residents of all age groups have
exceptional reachability to all essentials including education,
health care, places of worship and entertainment.