

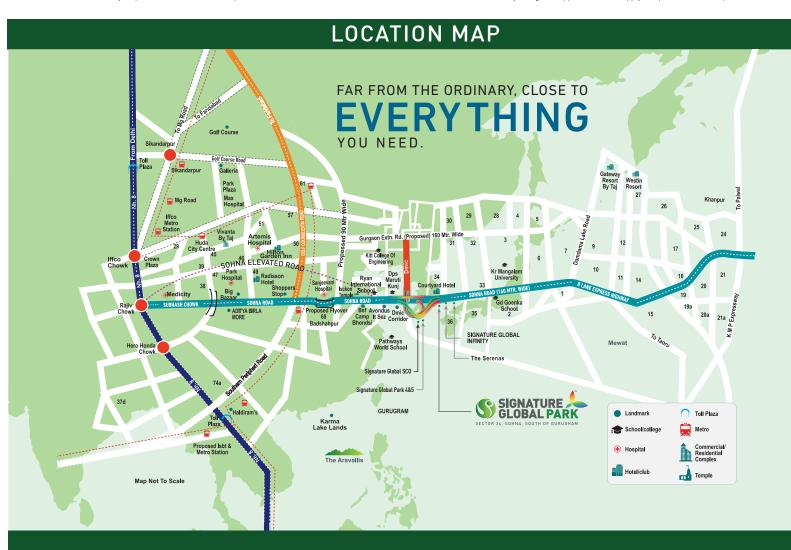


AN ISO 9001:2015; 14001:2015; 45001:2018 CERTIFIED COMPANY

#### SIGNATUREGLOBAL HOMES PRIVATE LIMITED | CIN: U70100DL2008PTC176641

CORP. OFFICE: GROUND FLOOR, TOWER A, SIGNATURE TOWERS, SOUTH CITY 1, GURUGRAM, HARYANA - 122001 REGD. OFFICE: 13TH FLOOR, DR. GOPAL DAS BHAWAN, 28 BARAKHAMBA ROAD, CONNAUGHT PLACE, NEW DELHI - 110001 WWW.SIGNATUREGLOBAL.IN

Disclaimer: Promoter urges every applicant to inspect the project site and shall not merely rely upon any architectural impression, plan, sales brochure, advertisements, representations, statements of whatsoever nature' and, therefore, requests to make personal judgment prior to submitting an application for allotment. The Project is being developed in phases, hence, certain facilities/amenities etc, may be used by allottee of other phases. Unless otherwise stated, all the images, visuals, materials and information contained herein are purely creative/artistic and may not be actual representations of the product and/or any amenities. Further, the actual design may vary in the fit and finished form, from the one displayed above . Journey time shown, if any, is based upon Google Maps which may vary as per the traffic at a relevant point of time. \*Rate mentioned above does not include GST and other statutory charges, if applicable. T & C Apply. 1 sq. mt. = 10.7639 sq. ft.





ELEVATE AND REJUVENATE



#### **RERA REGISTRATION NO.:**

SIGNATURE GLOBAL PARK 1: RC/REP/HARERA/GGM/494/226/2021/62 | SIGNATURE GLOBAL PARK 2: RC/REP/HARERA/GGM//423/155/2020/45 SIGNATURE GLOBAL PARK 2(PHASE -II): RC/REP/HARERA/GGM/474/206/2021/42 | SIGNATURE GLOBAL PARK 3: RC/REP/HARERA/GGM/424/156/2020/40 SIGNATURE GLOBAL PARK 3(PHASE -II): RC/REP/HARERA/GGM/496/228/2021/64 | SIGNATURE GLOBAL PARK III EXT: RC/REP/HARERA/GGM/438/170/2021/06 SIGNATURE GLOBAL PARK III EXT.: (PHASE-II): RC/REP/HARERA/GGM/495/227/2021/63 | SIGNATURE GLOBAL PARK 1(PHASE -II): RC/REP/HARERA/GGM/658/390/2023/02







DEDICATED DEDICATED LIFTS FOR STILT CAR PARKING + 4 FLOORS

JOGGING TRACK

KID'S PLAY AREA

#### **RERA REGISTRATION NO.** CAN BE FOUND/SEEN AT THE BACK PAGE

(www.haryanarera.gov.in)





YOGA AND MEDITATION LAWN



BADMINTON COURT



HALF BASKETBALL COURT



SWIMMING POOL





## ELEVATE AND REJUVENATE



#### DESIGNED BY PADMABHUSHAN ARCHITECT HAFEEZ CONTRACTOR





It's a haven set in the heart of nature. It is where old majestic hills surround your modern home. Away from sooty pollution of the city, the pristine settings take you to the pinnacle of blissful living. Signature Global Park is designed to entice you with exquisite architecture and exclusive location. A perfect blend of beauty and comfort, the premium floors truly redefine fine living as a fine art. Here, modern amenities blend seamlessly with nature. And the charming landscape promises a sumptuous indulgence. It is definitely the choice of today for a joyous tomorrow.

If you're a nature lover who prefers to return home to a calm neighborhood and a fresher environment, you will find living in South of Gurugram a lot more invigorating than living in Gurugram because:

- South of Gurugram is home to Damdama Lake; one of Haryana's largest natural lakes.
- South of Gurugram is flanked by the Aravalli Mountains; one of the world's oldest mountain ranges and an environmentally protected zone.
- South of Gurugram is popular for its hot sulphur springs known for their medicinal properties. The springs are located at the foot of a rock and are capped by a dome believed to have been built in the 14<sup>th</sup> century, though they are also believed to date back to the times of the Pandavas.
- It will always have a green cover of more than 2600 acres.





# AMENITIES



#### DEDICATED LIFTS FOR STILT+4 FLOORS DEDICATED CAR PARKING





JOGGING TRACK





#### OUTDOOR GYM



MULTIPURPOSE LAWN



YOGA AND MEDITATION LAWN



AMPHITHEATRE

1



**BADMINTON COURT** 



HALF BASKETBALL COURT



GAZEBO









### TODDLERS' PLAY AREA



#### SWIMMING POOL



# SITE PLAN



Ø z E EXIS N 3 0

Ō

4

0

Ľ

TOWARDS GURGOAN >>>>

<<<< TOWARDS SOHNA

LEGEND:	
1	ENTRANCE GATE COMPLEX
2	WATER CASCADE
3	PALM AVENUE
4	ACCENT PAVING
5	LINEAR WATER FEATURE WITH DECORATIVE COLUMNS
6	PATHWAY ALONG ROAD
1	WALKWAY THROUGH DECORATIVE COLUMNS
8	OPEN AIR THEATRE WITH SITTING UNDER TRELLIS
9	PERFORMANCE STAGE
10	CLASSICAL THEMED GARDEN PAVILION IN SCULPTURE GARDEN
11	PATHWAY ALONG GREEN
12	HALF BASKETBALL COURT
13	OUTDOOR SITTING WITH DECORATIVE URNS
14	TRAFFIC ROTARY WITH DECORATIVE WATER FEATURE
15	CLUB DROP-OFF WITH ACCENT PAVING
16	GARDEN ENTRY THOUGH TRELLIS
17	MULTIPURPOSE CENTRAL LAWN
18	SITTING UNDER TRELLIS
19	SCULPTURE COURT
20	CLASSICAL THEMED MAIN SWIMMING POOL
21	POOL DECK
22	FLOATING GARDEN PAVILION
23	DECK LOUNGERS UNDER TRELLIS
24	CLASSICAL THEMED KIDS' POOL
25	DECORATIVE STONE SPOUTS
26	BADMINTON COURT
27	COMMUNITY PARTY LAWN
28	FLYING BEAM WITH DECORATIVE URNS IN PARTERRE GARDEN
29	WALKWAY THROUGH PORTALS
30	YOGA/ MEDITATION LAWN
31	REFLEXOLOGY PATH
32	GARDEN PAVILIONS
33	KIDS' PLAY AREA
34	OUTDOOR GYM
35	SKATING RINK

NOTE: ALL ABOVE AMENITIES ARE COMMON FOR SIGNATURE GLOBAL PARK 1, 2 AND 3

## SG PARK: 1 (PHASE-II)



TYPE-A (3BHK + 3 TOILET)



• Car Parking Floor (Stilt Floor) • First Floor • Second Floor • Third Floor • Fourth Floor

## SG PARK: 1 (PHASE-II)

#### TYPE-B (3BHK+2 TOILET)

## SG PARK: 1, 2, 2(PHASE-II), 3(PHASE-II)



TYPE-A (3BHK + 3 TOILET)



• Car Parking Floor (Stilt Floor) • First Floor • Second Floor • Third Floor • Fourth Floor

#### TYPE-B (3BHK+2 TOILET)

## SG PARK: 2(PHASE-II)



TYPE-L (3BHK + 2 TOILET)



• Car Parking Floor (Stilt Floor) • First Floor • Second Floor • Third Floor • Fourth Floor

## SG PARK: 2

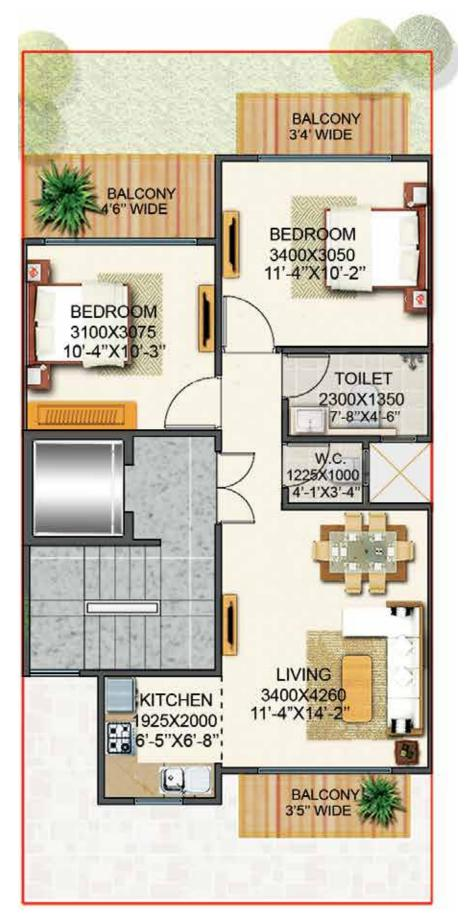
### TYPE-C (2 BHK + STUDY + 2 TOILETS)

## SG PARK: 2(PHASE-II), 3(PHASE-II)



TYPE-C' (2BHK + 2 TOILET)

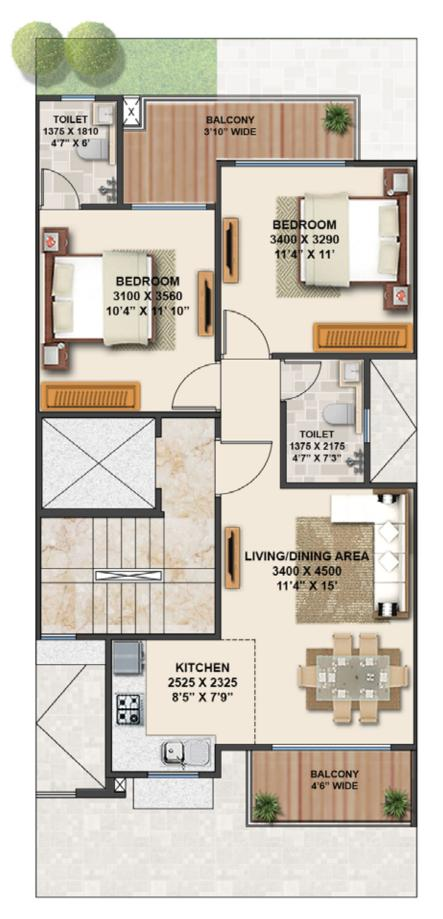
## SG PARK: 2, 3, 3(PHASE-II), III EXTN., III EXTN.(PHASE-II)



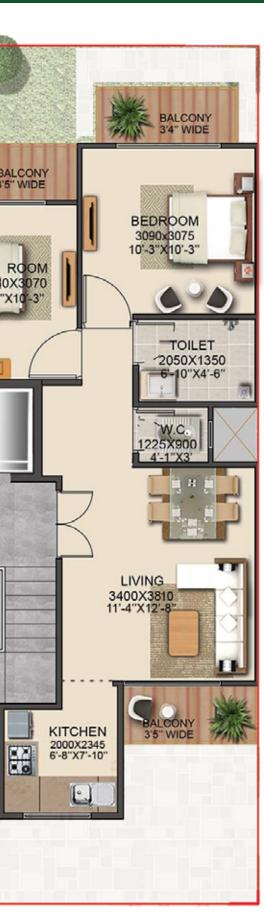
#### TYPE-D (2BHK + 1 TOILETS + WC)

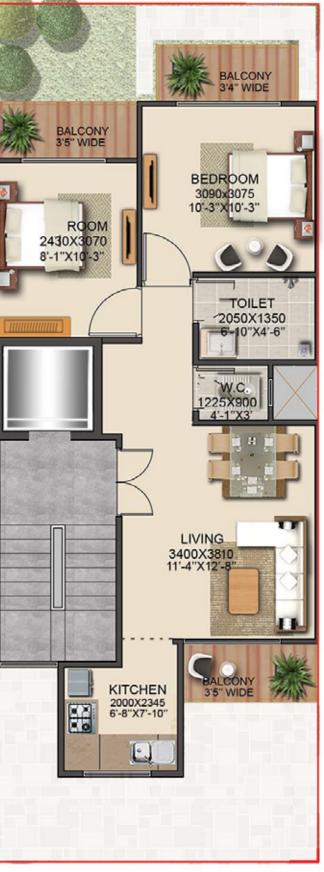
• Car Parking Floor (Stilt Floor) • First Floor • Second Floor • Third Floor • Fourth Floor

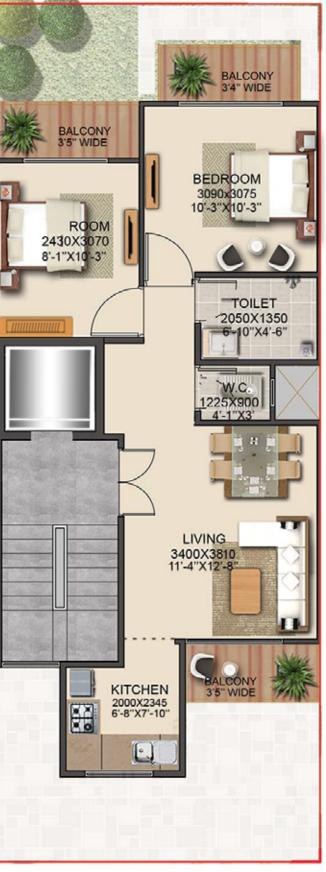
#### SG PARK: III EXTN.(PHASE II)



TYPE-D' (2BHK + 2 TOILETS)







• Car Parking Floor (Stilt Floor) • First Floor • Second Floor • Third Floor • Fourth Floor

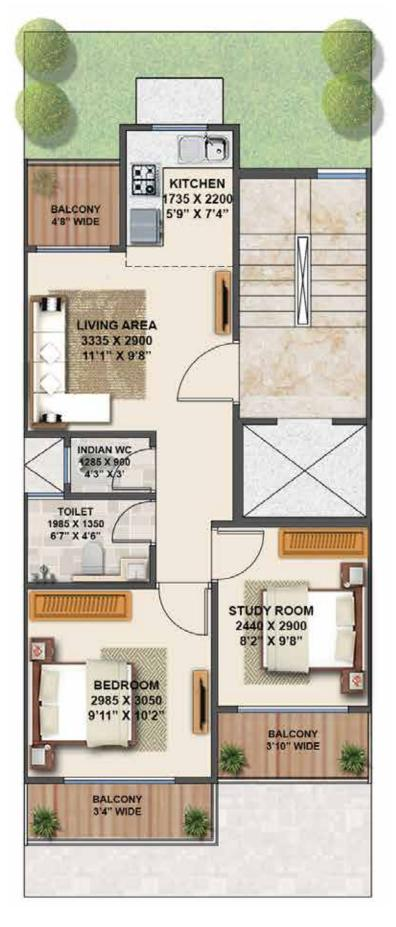
## SG PARK: 2, 2(PHASE-II)

#### TYPE-E (2BHK + 1 TOILETS + WC)

## SG PARK: 2(PHASE-II)



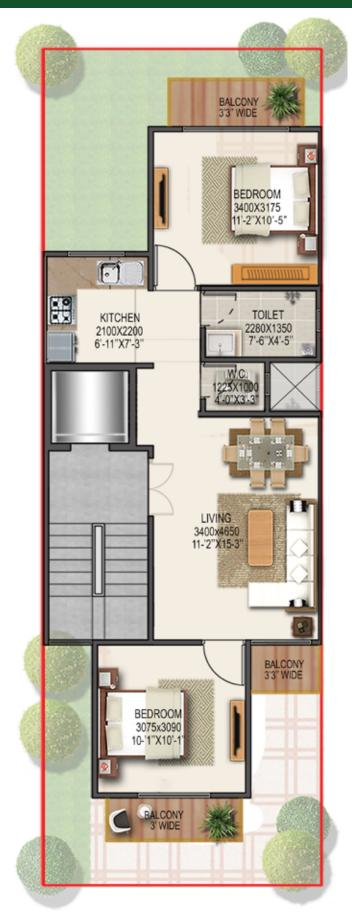
TYPE-G (2BHK+1 TOILET & WC)



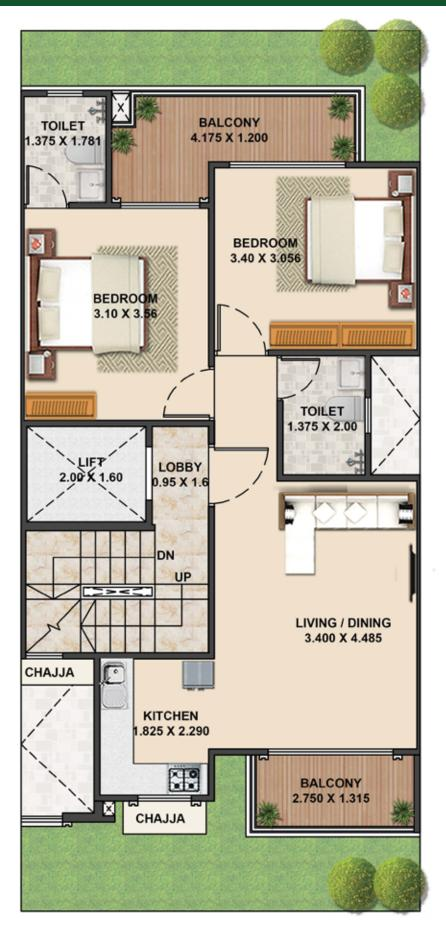
#### SG PARK: III EXTN(PHASE-II)

#### TYPE-J' (2BHK + 1 TOILETS + WC)

### SG PARK: 3, III EXTN., III EXTN.(PHASE-II)



TYPE-J (2 BHK + 1 TOILETS + WC)



### TYPE-H (2 BHK + 2 TOILETS)

### SG PARK 2(PHASE-II)





# **SPECIFICATIONS**

#### DRAWING / DINING ROOM



FLOOR VITRIFIED TILES

## BALCONIES



OIL BOUND DISTEMPER

CEILNG

FLOOR ANTI-SKID / MATT FINISH CERAMIC TILES

RAILING MS RAILING WITH ENAMEL PAINT FINISH

#### BEDROOM



FLOOR VITRIFIED TILES

KITCHEN

FLOOR

FLOOR

ANTI-SKID

CERAMIC TILES

VITRIFIED /

CERAMIC TILES

TOILET & BATH



WALL

OIL BOUND DISTEMPER

WALL OIL BOUND DISTEMPER





BRICKBAT COBA OR WATER PROOFING TREATMENT



FITTINGS & FIXTURES ISI MARKED CP FITTINGS & SS SINK







FITTINGS & FIXTURES ISI MARKED CP FITTINGS, WC & WASHBASIN

Note : Flooring in mix design of marble, granite and tile. Accordingly, variations in shade and/ or size and/or colour and/or design of the tiles, motifs, mica etc may occur.

GRID FALSE CEILING

CEILING

#### **DOORS & WINDOWS**





INTERNAL DOOR FRAMES HARD WOOD / RED MERANDI

#### ELECTRICAL





BOTH SIDE LAMINATED DOORS

WITH PAINTED FINISH ON BOTH SIDE

WIRING COPPER ELECTRICAL WIRING THROUGHOUT IN CONCEALED CONDUIT FOR LIGHT POINTS

SWITCHES / SOCKET ISI MARKED SWITCHES & SOCKETS

#### EXTERNAL DEVELOPMENT



INTERLOCKING BLOCKS/

TREMIX CONCRETE ROAD



**BOUNDARY WALL** RCC / BRICK WALL WITH PLASTER & EXTERNAL WEATHER PROOF PAINT FINISH

### **BEST BRANDS FOR THE BEST EXPERIENCE**



All products, names, logos, brands, trademarks are properties of their respective owners. Product of other companies may also be used. However, priority will be given to the aforesaid brands/companies.



WALL


CERAMIC TILES TILL

4FEET / 7'-0" FEET

WALL / CEILING OIL BOUND DISTEMPER

DADO ABOVE COUNTER

CERAMIC TILES 600MM





TERRACE —



EXTERNAL DOORS & WINDOWS UPVC/ALUMINIUM POWDER COATED



EXTERNAL PAINT WEATHER PROOF TEXTURE PAINT IN BUILDINGS

#### STRUCTURE



EARTHQUAKE RESISTANT RCC FRAMED STRUCTURE AS PER SEISMIC ZONE



