





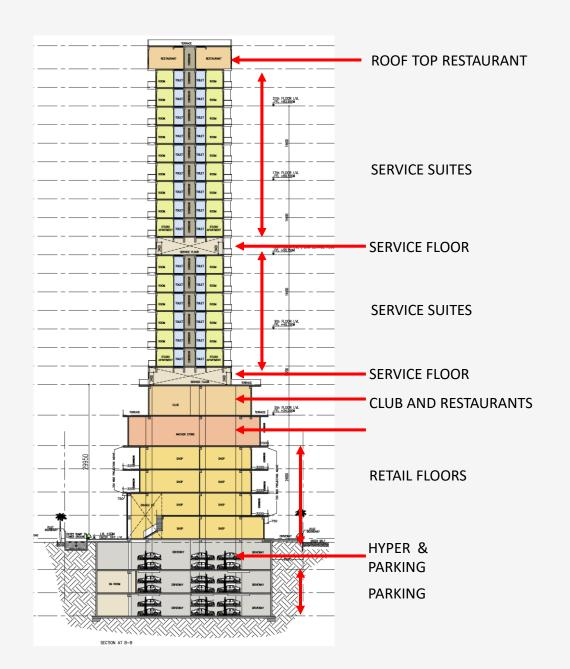




I ITHEI E

VERTICAL SPACE DISTRIBUTION

FLOOR-WISE	SPACE DISTRIBUTION
Basement 03	Parking area
Basement 02	Parking area
Basement 01 (LGF)	Parking area, Hypermart
Ground - 3 rd Floors	Shops, Anchor
4 th Floor	Restaurants, Food Court, FEC
5 th Floor	Café, Restaurant, Club, Swimming Pool
6 th & 13 th Floors	Services
7 th -8 th , 10 th -11 th , 14 th -16 th , 18 th -20 th & 22 nd	Service Apartments
9 th ,12 th ,17 th & 21 st	Service Apartments with Refuge balconies
23 rd Floor	Roof top Restaurants







PLAN | GROUND FLOOR





SER. APT. LOBBY

DOUBLE HEIGHT SHOPS

SHOPS

ANCHOR STORES

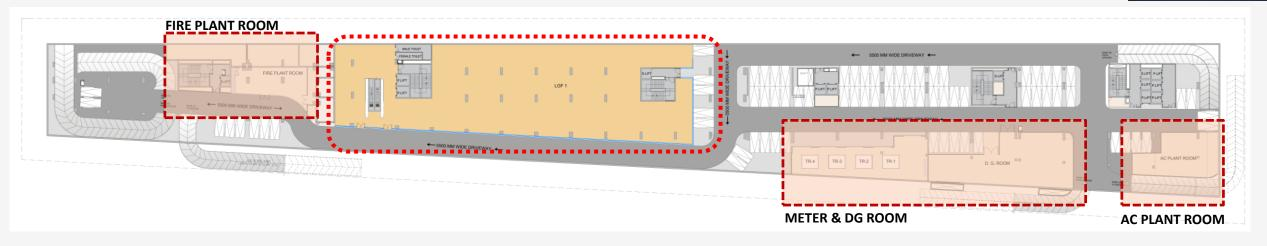
CORE & LOBBY

CORRIDOR



PLAN | LOWER GROUND FLOOR







ANCHOR STORES

CORE & LOBBY





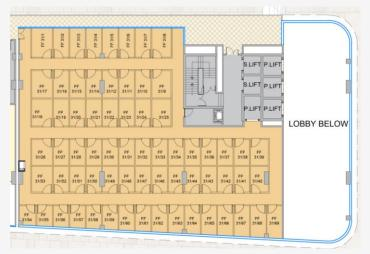
DOUBLE HEIGHT SHOPS

SHOPS

ANCHOR STORES

CORE & LOBBY

CORRIDOR







SHOPS

ANCHOR STORES

CORE & LOBBY

CORRIDOR







SHOPS

CORE & LOBBY

CORRIDOR

PLAN | FOURTH FLOOR





FOOD COURT

RESTAURANT

FAMILY ENTERTAINMENT ZONE

CORE & LOBBY

CORRIDOR





OUTDOOR SITTING AREA

RESTAURANT

CLUB

CORE & LOBBY

CORRIDOR

LANDSCAPE


POOL







SUPER-AREAS



TYPE-01 865 SFT

TYPE-02 980 SFT

TYPE-03 890 SFT

TYPE-04 1205 SFT