







It's All At Home

At Engrace, we tried to understand how the WFH phenomenon would evolve in a post-pandemic world.

While working from home has become commonplace, people have also begun to just spend lot more time at home. So, how should the concept of a home expand in this scenario?

We have answered that with more spacious, distinct areas inside the house that allow you to stretch your legs and get to work (or play), as well as creating work and leisure friendly spaces outside, for when you need a breather.

Engrace a balanced, new perspective on urban living!

#EngraceYourself



HOMES THAT LIVE WITH YOU

Space.Comfort.Design.Intelligence.

Our homes are made to help you breathe. In and out. Each room comes with a view. Find yours.

Homes - 2, 2.5 & 3 BHK

Size - 1306 - 2091 Sq.ft

Units - 408

Clubhouse - 25,000 Sq.ft

Location - Sompura Gate,

Off

Sarjapur road



ENGRACE





MASTER THE PLAN

ENGRACE 1

- 01. Entry
- 02. Driveway
- 03. Seaters
- 04. Kid's Play Area
- 05. Tall Rear Planting
- 06. Walkway Under Pergola
- 07. Walkway With Stepping Stones
- 08. Amphitheatre
- 09. Walkway to Amphitheater

ENGRACE 2

- 01. Commercial Space/ Mart
- 02. Swimming Pool
- 03. Club house
- 04. Tennis Court
- 05. Paved/ Landscaped Plaza
- 06. Kid's Play Area
- 07. Informal Seating Area
- 08. Outdoor Games/ Sports
- 09. Party Lawn
- 10. Open Air Theater

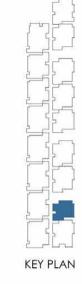




008 WEST FACING - 2 BHK+STUDY







CARPET AREA 829 sft

RERA AREA 854 sft

CARPET AREA + BALCONY

942 sft

BUA 1045 sft

SBUA 1306 sft



005 **WEST FACING - 2.5 BHK**







KEY PLAN

CARPET AREA 932 sft

> RERA AREA 959 sft

CARPET AREA + BALCONY 1108 sft

> BUA 1225 sft

SBUA 1531 sft



002, 003, 004, 006, 007 **WEST FACING - 3 BHK + STUDY**







CARPET AREA 1153 sft

> RERA AREA 1186 sft

CARPET AREA + BALCONY 1277 sft

> BUA 1402 sft

> SBUA 1752 sft



010, 011, 012, 013, 014 EAST FACING - 3 BHK (XL)







CARPET AREA 1275 sft

> RERA AREA 1311 sft

CARPET AREA + BALCONY 1481 sft

> BUA 1618 sft

SBUA 2024 sft





WORK FROM HOME

Working from home can be great if an ample distinction is made between distractions and actual working space.

Missing out on important work due to discomfort and disturbances is the last thing you would want. Instead create a space that reflects a sense of comfort.



HOME GARDEN


A little peek of nature from your living room can add zest and liveliness. So imagine a beautiful 'Home garden' with your favourite flowering plants or growing your own greens and vegetables. Surprisingly, all of this within easy and comfortable reach;

IN YOUR BALCONY!



SPAAACIOUS LIVING AND BALCONY

At a time when Modern apartment living indicated compact spaces and Flexible furniture, we have redefined "Space" at Engrace by adding a little extra to every apartments living, kitchen, bedrooms and bathrooms to create an open and airy 'XL' size home.



AMENITIES TO BALANCE OUTDOOR LIVING

While the focus at Engrace is on the Spacious indoors, the outdoors haven't taken a backseat. With a multitude of sporting amenities, activity areas, green spaces and a jazzy clubhouse, Engrace blends in the true idea of something for everyone to engage in.





It's easy to lose your balance in a hectic world. At Engrace, we help you get centred. Join a yoga class on the lawn. Sweat it out on the tennis court. Find your focus. Chase your goals.



#StayStrong



Swimming Pool



Basketball Court



Cricket Net Practice Court



Skating Ring



Badminton Court



Tennis Court



Gym



Table Tennis



Co-working Space



Informal Sitting



Meditation Corner





#ForGreenFuture

ENERGY CONSERVATION -

Energy efficient lights in common areas

& solar powered street lights.

WATER CONSERVATION -

Dual piping & dual flush system for sanitary.

All landscapes maintained through recycled water.

Water efficient fixtures, rain water harvesting

and ground water recharge.

SOLID WASTE MANAGEMENT-

Segregation at source & organic waste convertor.





SPECIFICATIONS

DOORS SUMAI DOORS

FLOORING TILES **ZEALTOP**

PAINT ASIAN / NIPPON PAINTS

PLUMBING TOTO/ GROHE

ELECTRICAL

ANCHOR switches & wires

GENERATOR BACKUP **CUMMINS**

ELEVATOR **SCHINDLER**





CIVIL

STRUCTURE

- R.C.C framed structure, designed as per relevant BIS codes for earth quake resistance and structurally efficient systems implemented.

WALLS

- External walls with 6" solid concrete blocks and internal walls with 4" solid concrete blocks.

PLASTERING

- Sponge finish for external walls & Smooth sponge finish for internal walls

ARCHITECTURE

DOORS

- Main Door Engineered wooden door. full width jamb (with architrave)
- Main Door fitted with digital door lock
- Internal doors Engineered wooden doors with laminate finish

WINDOWS

- UPVC sliding windows with mosquito mesh and MS safety grill.

FLOORING

- Living, kitchen and dining.
- bedrooms: double charged vitrified tiles.

BATHROOM

- Floor: Antiskid ceramic tiles flooring
- Walls: Glazed ceramic tiles
- False ceiling: Grid false ceiling with PVC coated tiles and shadow channels.

PAINT

- External walls : Exterior grade emulsion
- Internal Walls: Emulsion over wall care putty



PLUMBING

CP & SANITARY FITTINGS & FIXTURES

- Grohe or equivalent make ISI CP and sanitary fittings.
- TOTO or equivalent soft close seat cover EWC
- TOTO or equivalent monolithic one piece sink

ELECTRICAL & SERVICES

ELECTRICAL

- Anchor or equivalent
- Fire resistant anchor or polycab or equivalent.

ELECTRICAL POINTS

- Provision of electrical points for refrigerator, chimney and washing machine.
- TV & Telephone point in living room.
- Electrical point for geyser & exhaust in toilets.
- AC point for master bedrooms

GRID POWER AND BACKUP POWER

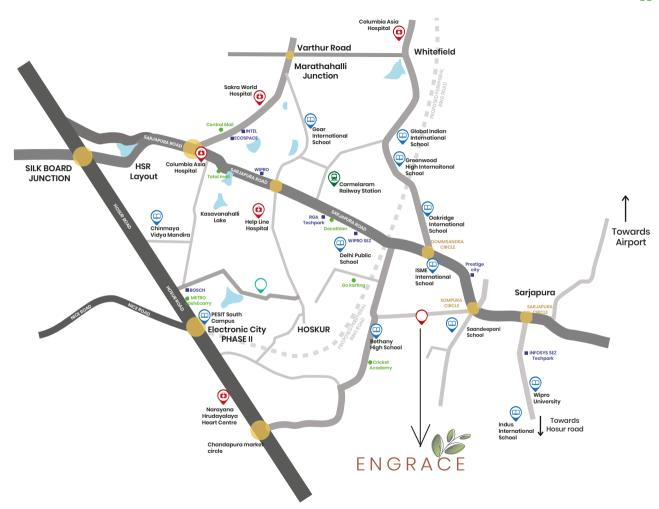
- EB power: 3 KW
- DG power backup: 1 KW
- Common areas: 100% backup for lighting, lifts and utilities.

ELEVATOR

- 6/8 Passenger capacity elevator of repute make.



#CloserThanEver



Corporates

RGA Tech Park Decathlon Limited Wipro Corporate Park **Electronic City** Whitefield Cessna Business Park



Retail & Entertainment

NVKM Complex Food City Hypermall Unique Hypermarket Pheonix Marketcity Inorbit Mall **PVR Soul Spirit**



Hospitals

Town Hospital, Sarjapur Spandhana Hospital Columbia Asia, Sarjapur Hepline Hospital Sakra world hospital Narayan Multi Speciality Hospitalx



Educational Institutions

Greenwood High Intl. School Inventure academy Indus International School Shlok International ISME mangement School Azim Premji Univerisity (Wipro)



Contact

+91 9008 75 70 70 / 900 800 67 68 / 900 800 84 85 sales.engrace@modernspaaces.com

Corporate Office

73/2, Near Asset Serene Apartment, Chambenahalli, Sarjapura Main Road, Bangalore 562125

Project Address

Sy.No. 40/1, Kada Agrahara Village, Sompura Gate, Off Sarjapura Main Road, Bangalore 562 125

www.modernspaaces.com

PRM/KA/RERA/1251/308/PR/190722/005087 PRM/KA/RERA/1251/308/PR/220722/005097