



ELDECO la vída bella

SECTOR 12, GREATER NOIDA (WEST)

3/4 BR PREMIUM RESIDENCES





MASTER PLAN

LEGENDS

- 1 Entry/Exit
- 2 Services
- 3 Club Drop-off
- 4 Outdoor Kitchen
- 5 Party Lawn
- 6 Tower Drop-off
- 7 Kid's Play Area
- 8 Fitness Area
- 9 Seating Plaza
- 10 Pavilion
- 4 Amphitheater
- 12 Feature Wall
- 13 Cricket Pitch
- Badminton Court

- 15 Multipurpose Court
- 6 Community/ Assembly Area
- Pet Park
- 18 Reflexology Path
- 19 Plaza
- 20 Roof Top Swimming Pool
- 21 Kid's Pool
- 22 Jacuzzi
- 23 Waiting Area
- 24 Pickleball Court
- 25 Chess Court
- 26 Waterbody
- 27 Outdoor Table Tennis Court

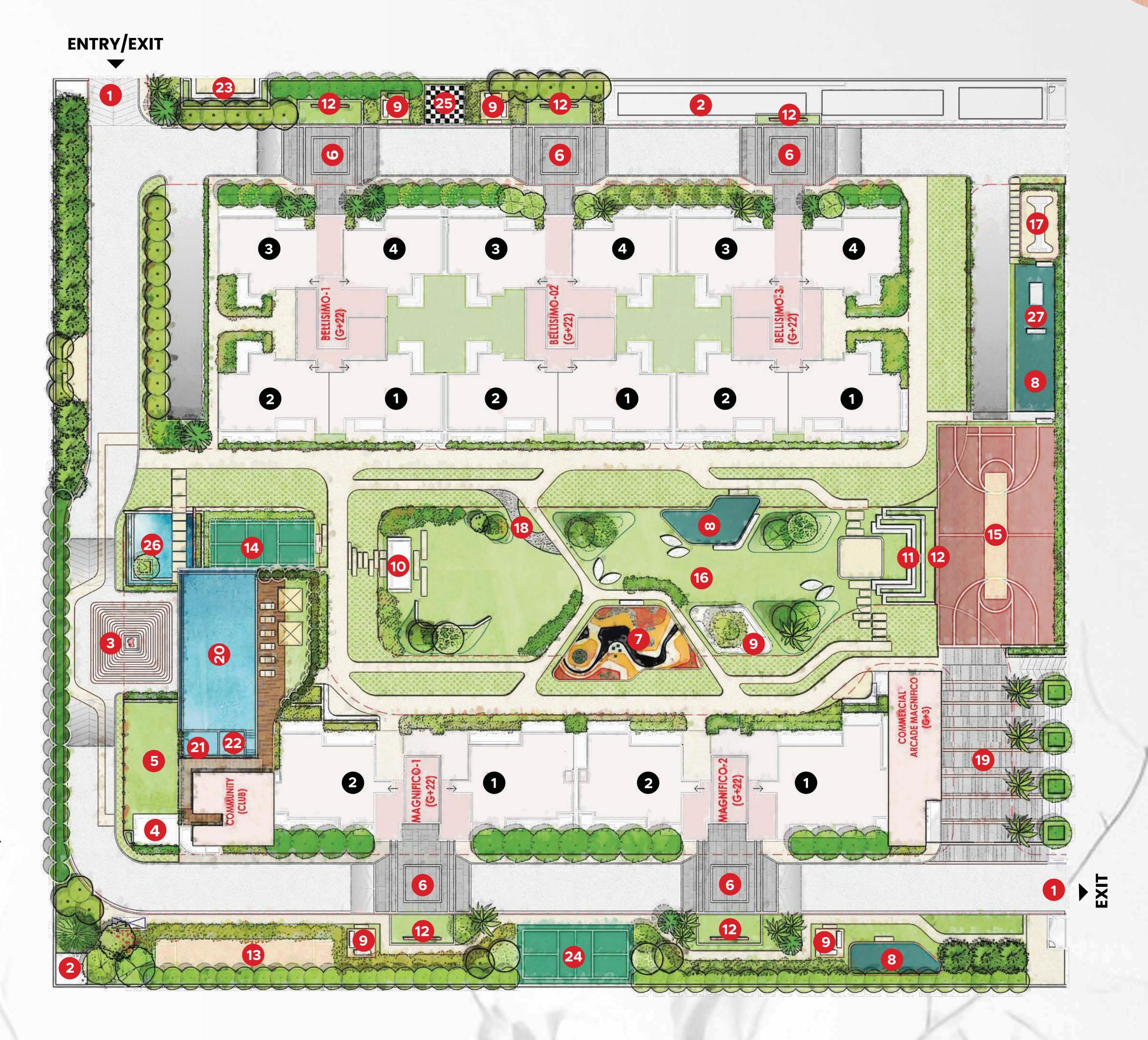
Disclaimer:

The plan shown here are subject to change as per norms.

The project will be developed in a phase wise manner.

1sq.ft. = 0.093 sq.mt. 10.764 sq.ft. 1,196 sq. yd. and 3.28 ft = 1 mt.

Please go through the detailed terms of allotment before making a booking.





TYPE 01 - 3BHK + 3T

 SUPER AREA
 1905 sqft (176.980 sqm)

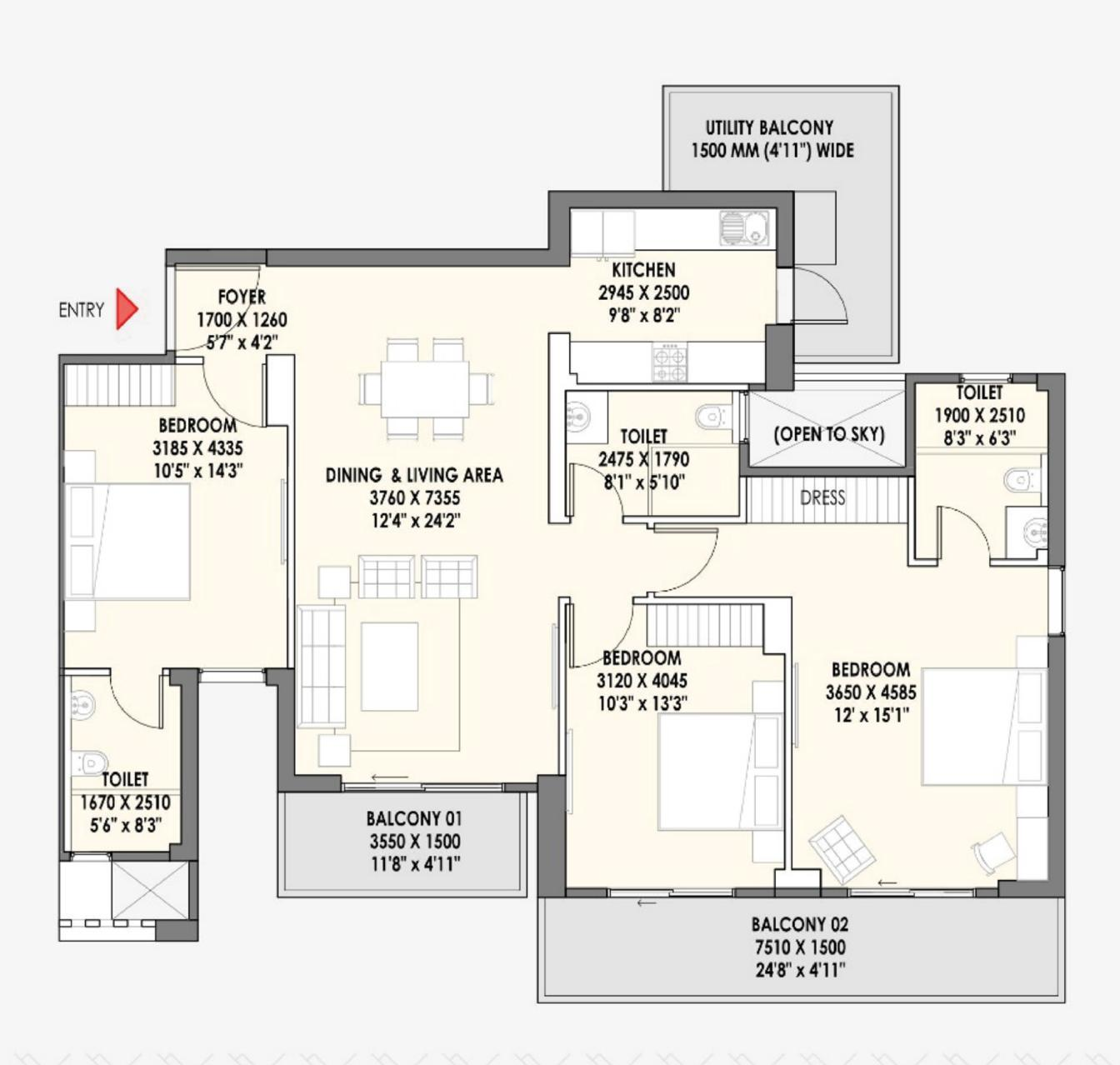
 BUILT UP AREA
 1488 sqft (138.239 sqm)

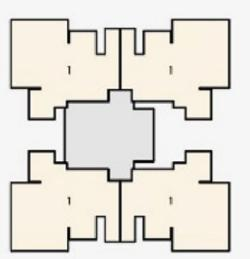
 CARPET AREA
 1104 sqft (102.550 sqm)

 BALCONY AREA
 272 sqft (25.305 sqm)

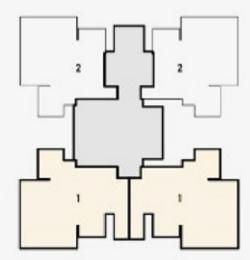
 EXTERNAL WALL AREA
 113 sqft (10.500 sqm)







BELLISIMO- 1,2,3 LVL 2- 16 18-22



BELLISIMO- 1,2,3 LVL 1 & 17



BELLISIMO- 1,2,3 LVL GROUND

- 1 sq. ft.= 0.093 sq.mt. 10.764sq.ft. 1.196 sq.yd. and 3.28ft. = 1mt
- All dimensions shown in feet/inches are close approximation to metric dimensions.
- Dimension may vary due to thickness of the plaster
- Total area includes RERA carpet area plus balcony area plus area of external walls and proportionate share of common area.
- Internal dimensions may vary after finishing plasters/titles etc.
- Some units may have different area including additional lawn/terrace area. Please check the area with the marketing team at the time of purchase.

TYPE 02 - 2BHK + 2T

 SUPER AREA
 1555 sqft (144.464 sqm)

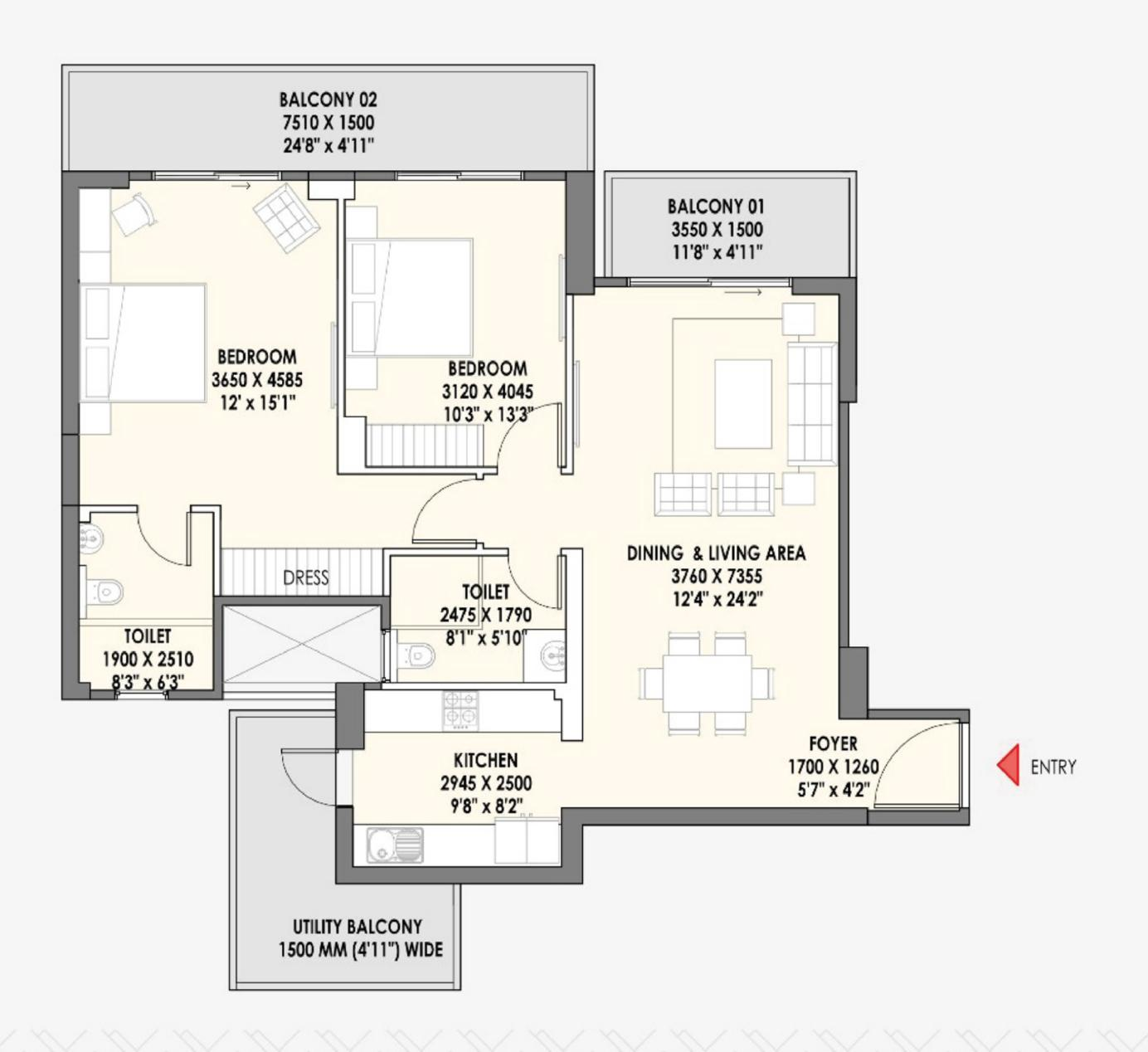
 BUILT UP AREA
 1272 sqft (118.172 sqm)

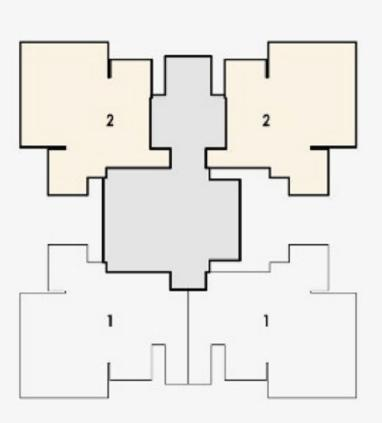
 CARPET AREA
 902 sqft (83.785 sqm)

 BALCONY AREA
 272 sqft (25.305 sqm)

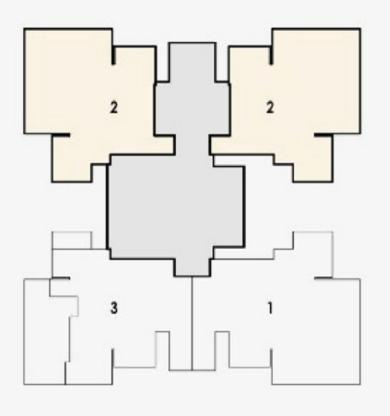
 EXTERNAL WALL AREA
 104 sqft (9.662 sqm)







BELLISIMO- 1,2,3 LVL 1 & 17



BELLISIMO- 1,2,3 LVL GROUND

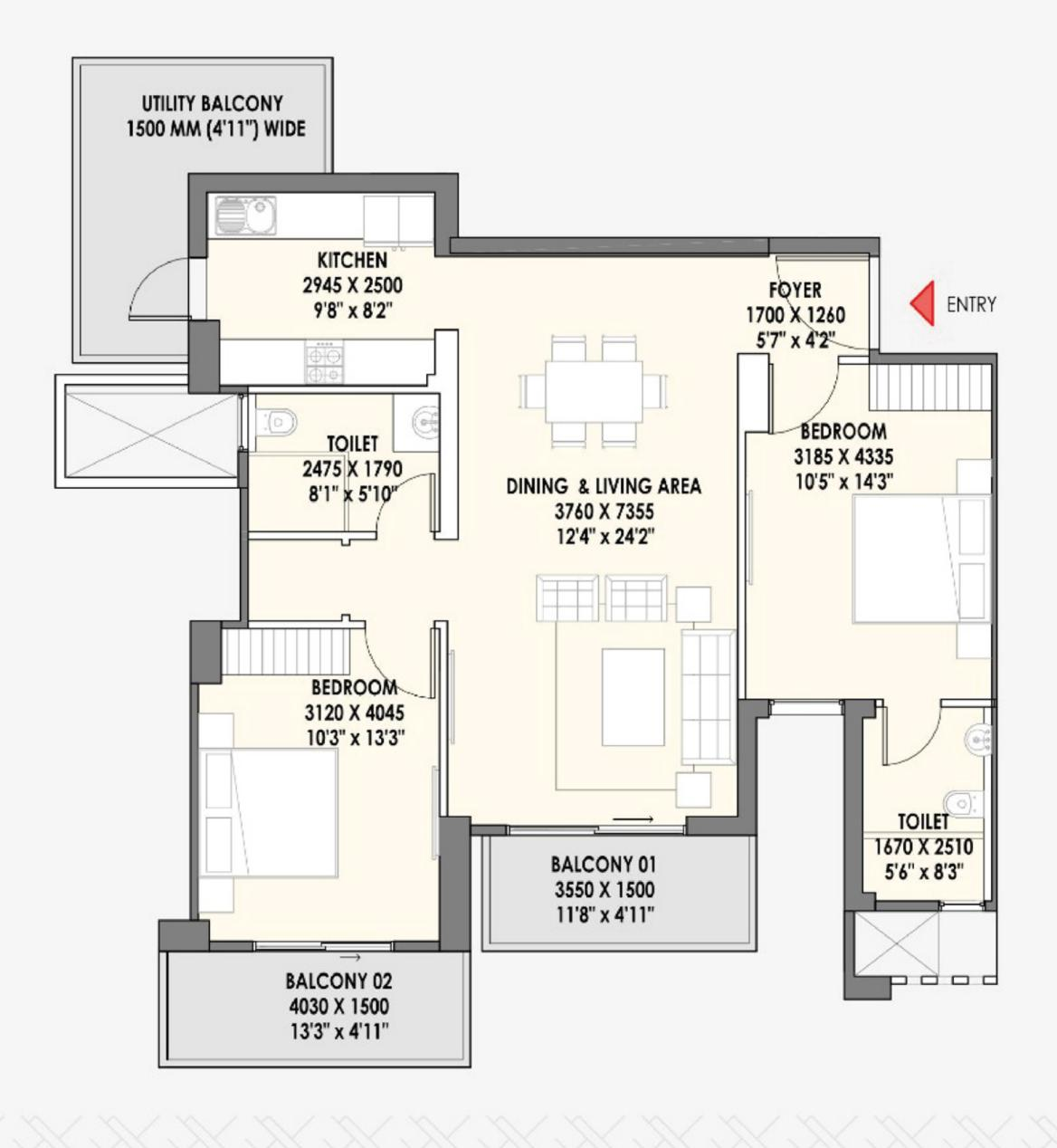
- 1 sq. ft.= 0.093 sq.mt. 10.764sq.ft. 1.196 sq.yd. and 3.28ft. = 1mt
- All dimensions shown in feet/inches are close approximation to metric dimensions.
- Dimension may vary due to thickness of the plaster
- Total area includes RERA carpet area plus balcony area plus area of external walls and proportionate share of common area.
- Internal dimensions may vary after finishing plasters/titles etc.
- Some units may have different area including additional lawn/terrace area. Please check the area with the marketing team at the time of purchase.

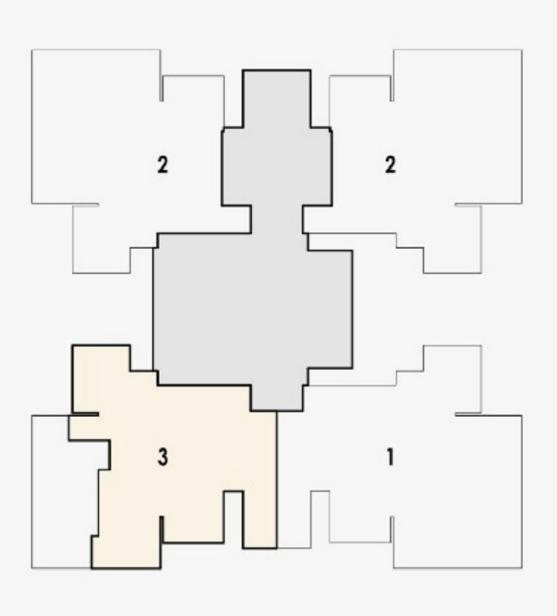
TYPE 03 - 2BHK + 2T

SUPER AREA
BUILT UP AREA
CARPET AREA
BALCONY AREA
EXTERNAL WALL AREA

1425 sqft (132.386 sqm) 1078 sqft (100.149 sqm) 826 sqft (76.701 sqm) 216 sqft (20.085 sqm) 92 sqft (8.529 sqm)







- 1 sq. ft.= 0.093 sq.mt. 10.764sq.ft. 1.196 sq.yd. and 3.28ft. = 1mt
- All dimensions shown in feet/inches are close approximation to metric dimensions.
- Dimension may vary due to thickness of the plaster
- Total area includes RERA carpet area plus balcony area plus area of external walls and proportionate share of common area.
- Internal dimensions may vary after finishing plasters/titles etc.
- Some units may have different area including additional lawn/terrace area. Please check the area with the marketing team at the time of purchase.

TYPE 04 - 4BHK + 4T

SUPER AREA2755 sqBUILT UP AREA2209 sqCARPET AREA1597 sqBALCONY AREA462 sq

EXTERNAL WALL AREA

2755 sqft (255.947 sqm) 2209 sqft (205.222 sqm) 1597 sqft (148.358 sqm) 462 sqft (42.936 sqm) 113 sqft (10.486 sqm)





- 1 sq. ft.= 0.093 sq.mt. 10.764sq.ft. 1.196 sq.yd. and 3.28ft. = 1mt
- All dimensions shown in feet/inches are close approximation to metric dimensions.
- Dimension may vary due to thickness of the plaster
- Total area includes RERA carpet area plus balcony area plus area of external walls and proportionate share of common area.
- Internal dimensions may vary after finishing plasters/titles etc.
- Some units may have different area including additional lawn/terrace area. Please check the area with the marketing team at the time of purchase.

TYPE 05 - 4BHK + 4T + SERVANT

 SUPER AREA
 3300 sqft (306.58 sqm)

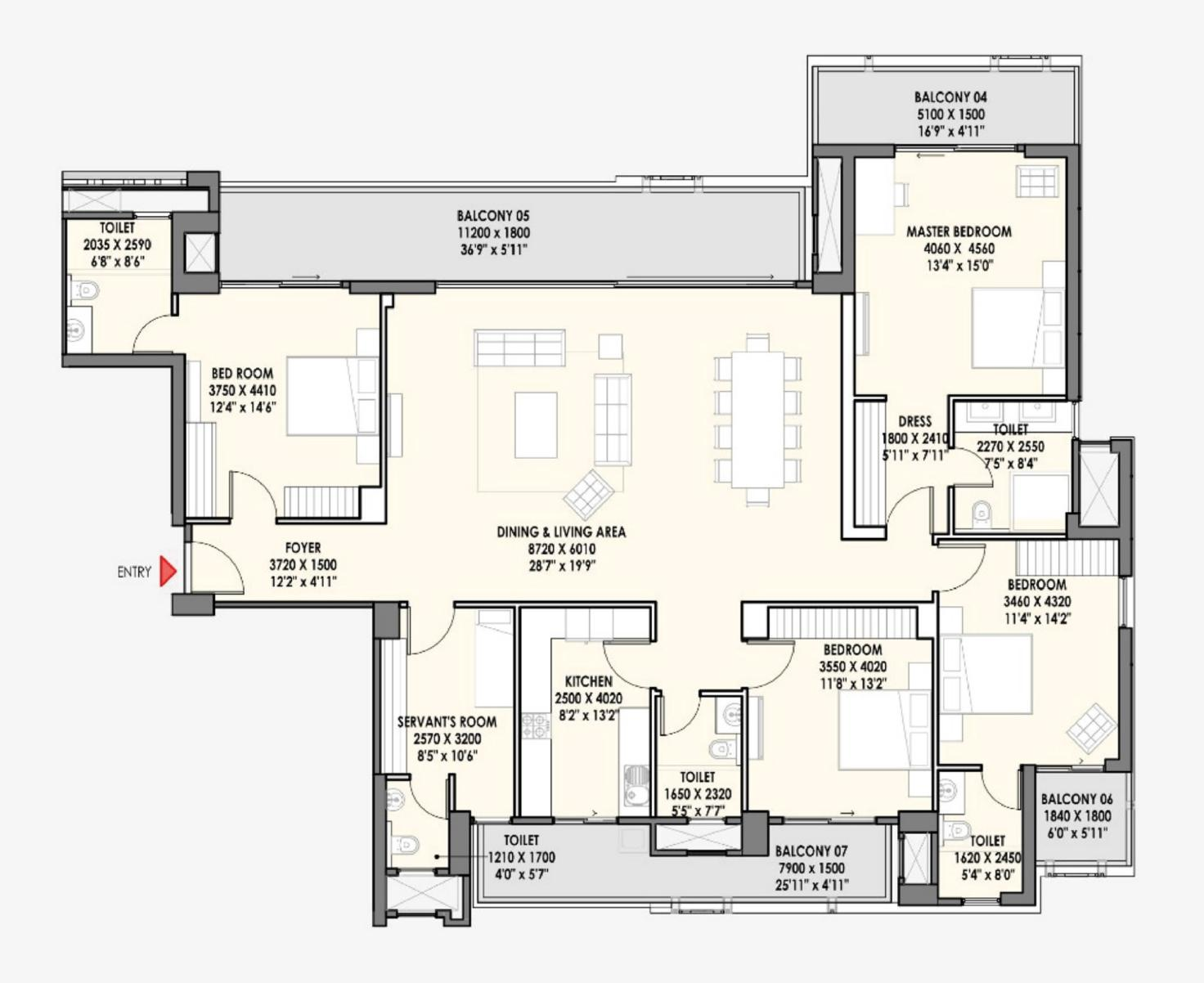
 BUILT UP AREA
 2524 sqft (234.487 sqm)

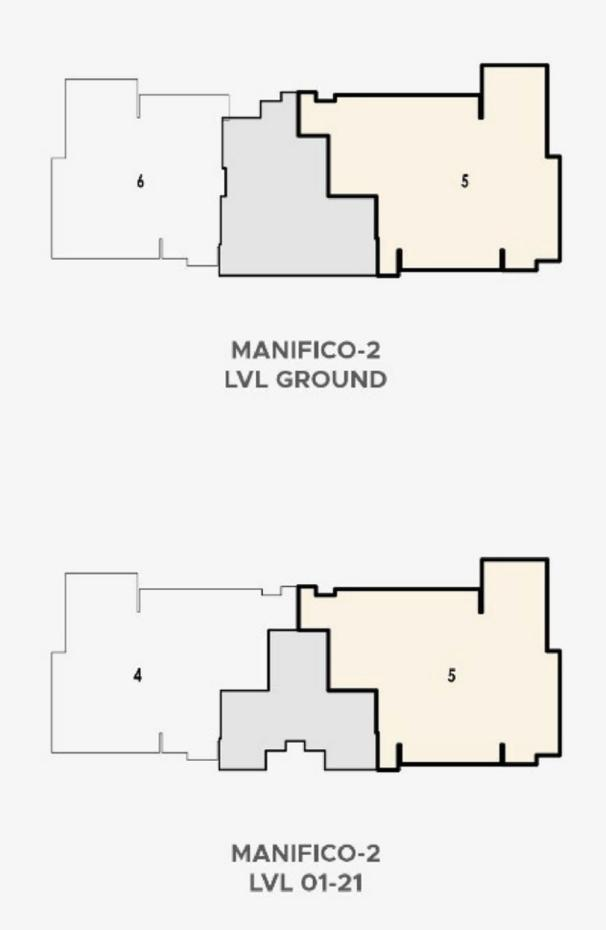
 CARPET AREA
 1912 sqft (177.666 sqm)

 BALCONY AREA
 448 sqft (41.622 sqm)

 EXTERNAL WALL AREA
 181 sqft (16.821 sqm)







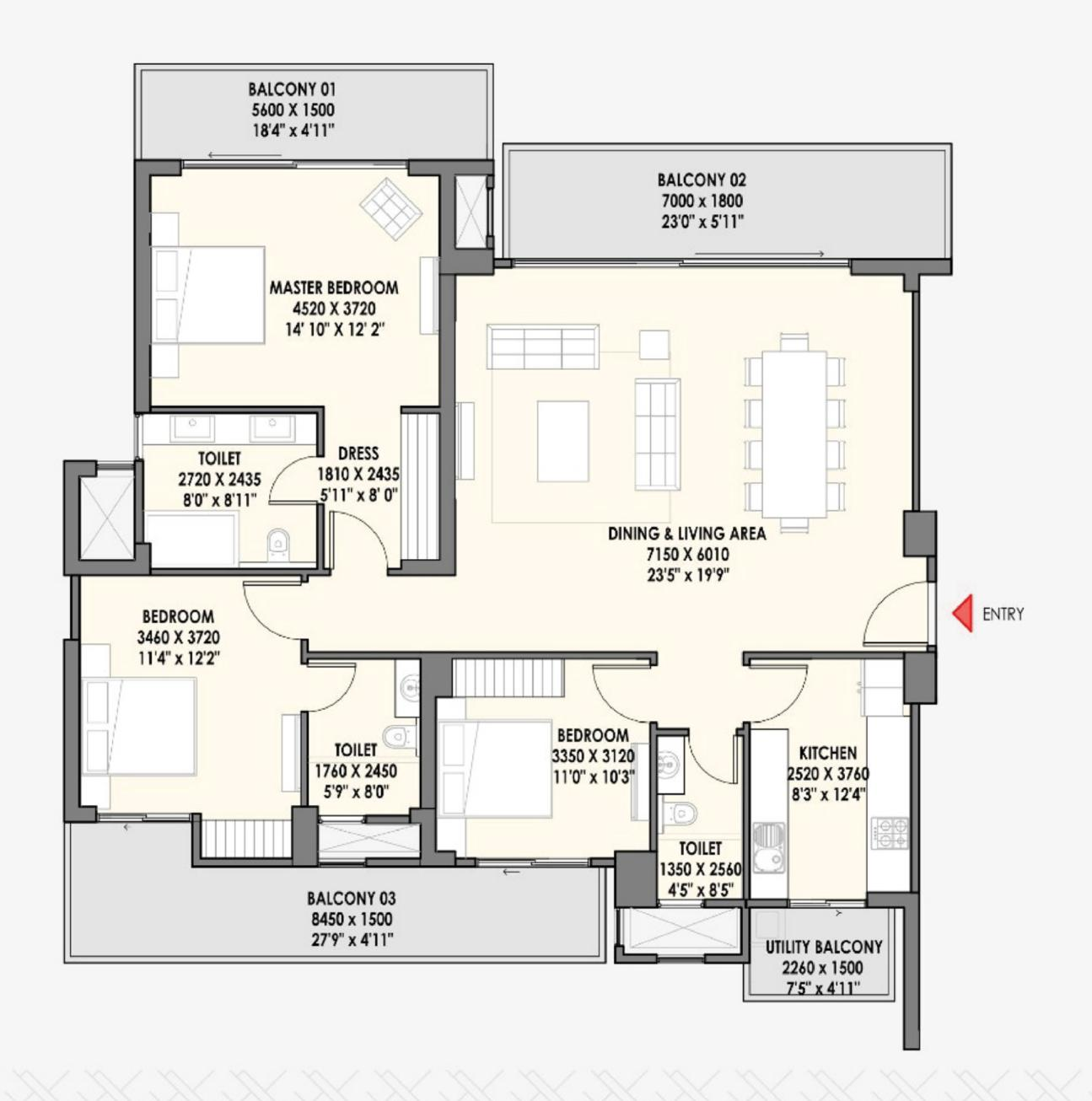
- 1 sq. ft.= 0.093 sq.mt. 10.764sq.ft. 1.196 sq.yd. and 3.28ft. = 1mt
- All dimensions shown in feet/inches are close approximation to metric dimensions.
- Dimension may vary due to thickness of the plaster
- Total area includes RERA carpet area plus balcony area plus area of external walls and proportionate share of common area.
- Internal dimensions may vary after finishing plasters/titles etc.
- Some units may have different area including additional lawn/terrace area. Please check the area with the marketing team at the time of purchase.

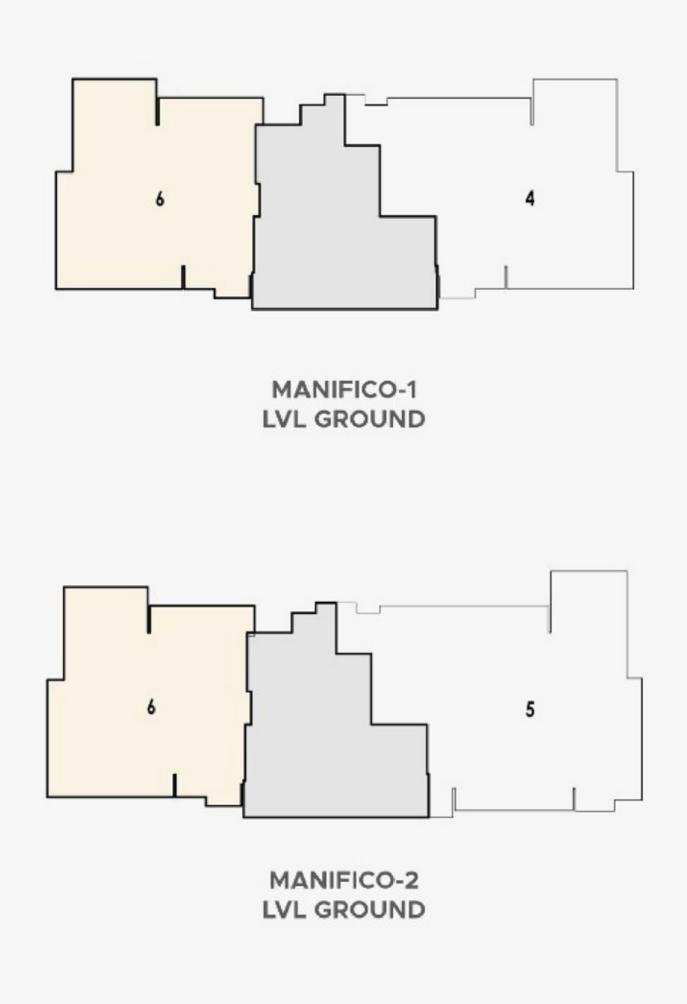
TYPE 06 - 3BHK + 3T

SUPER AREA
BUILT UP AREA
CARPET AREA
BALCONY AREA
EXTERNAL WALL AREA

2250 sqft (209.031 sqm) 1835 sqft (170.477 sqm) 1304 sqft (121.128 sqm) 414 sqft (38.436 sqm) 90 sqft (8.369 sqm)







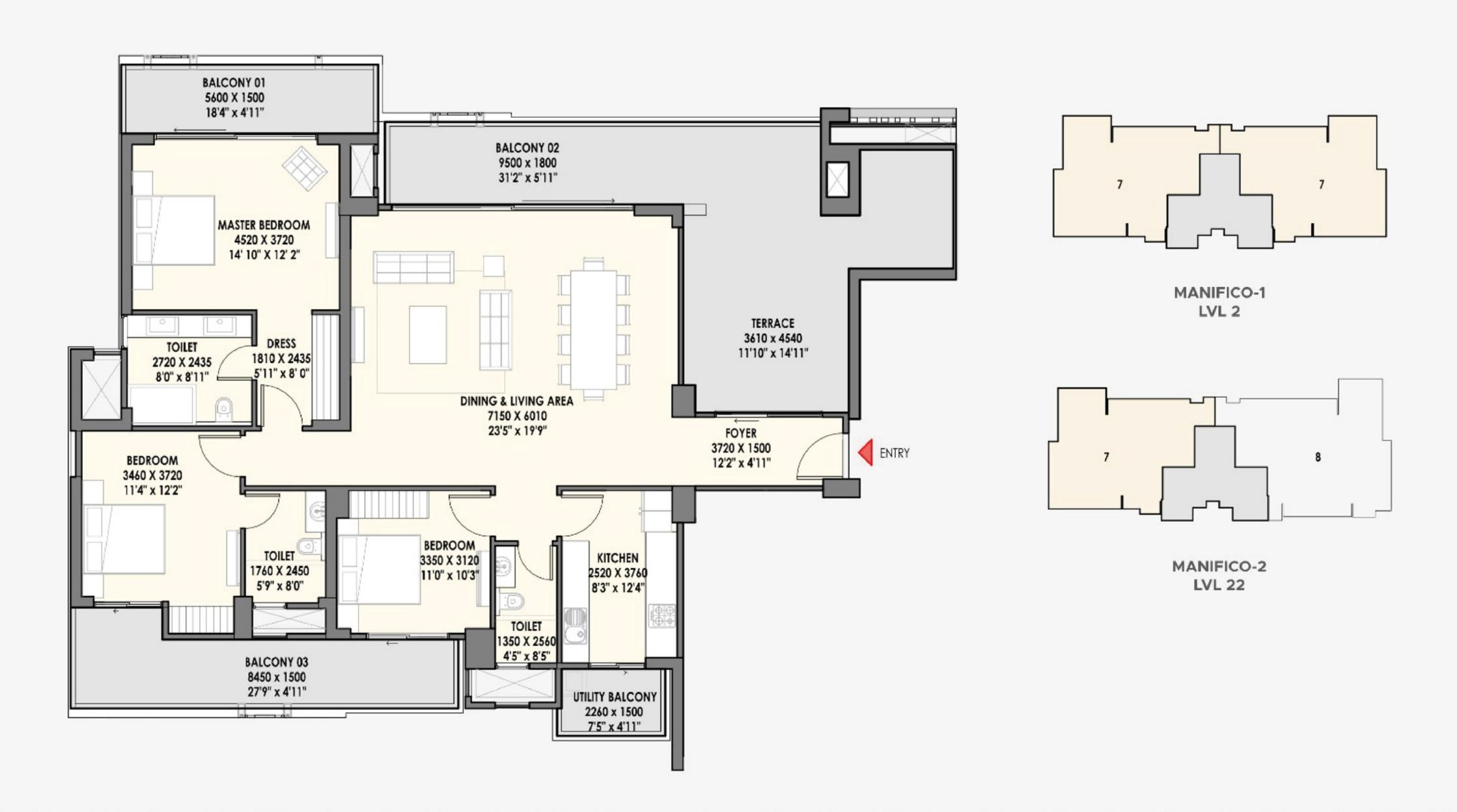
- 1 sq. ft.= 0.093 sq.mt. 10.764sq.ft. 1.196 sq.yd. and 3.28ft. = 1mt
- All dimensions shown in feet/inches are close approximation to metric dimensions.
- Dimension may vary due to thickness of the plaster
- Total area includes RERA carpet area plus balcony area plus area of external walls and proportionate share of common area.
- Internal dimensions may vary after finishing plasters/titles etc.
- Some units may have different area including additional lawn/terrace area. Please check the area with the marketing team at the time of purchase.

TYPE 07 - 3BHK + 3T

SUPER AREA
BUILT UP AREA
CARPET AREA
BALCONY AREA
EXTERNAL WALL AREA

2340 sqft (217.393 sqm) 1886 sqft (175.215 sqm) 1357 sqft (126.089 sqm) 696 sqft (64.633 sqm) 119 sqft (11.058 sqm)





- 1 sq. ft.= 0.093 sq.mt. 10.764sq.ft. 1.196 sq.yd. and 3.28ft. = 1mt
- All dimensions shown in feet/inches are close approximation to metric dimensions.
- Dimension may vary due to thickness of the plaster
- Total area includes RERA carpet area plus balcony area plus area of external walls and proportionate share of common area.
- Internal dimensions may vary after finishing plasters/titles etc.
- Some units may have different area including additional lawn/terrace area. Please check the area with the marketing team at the time of purchase.

TYPE 08 - 3BHK + 3T + SERVANT

 SUPER AREA
 2880 sqft (267.560 sqm)

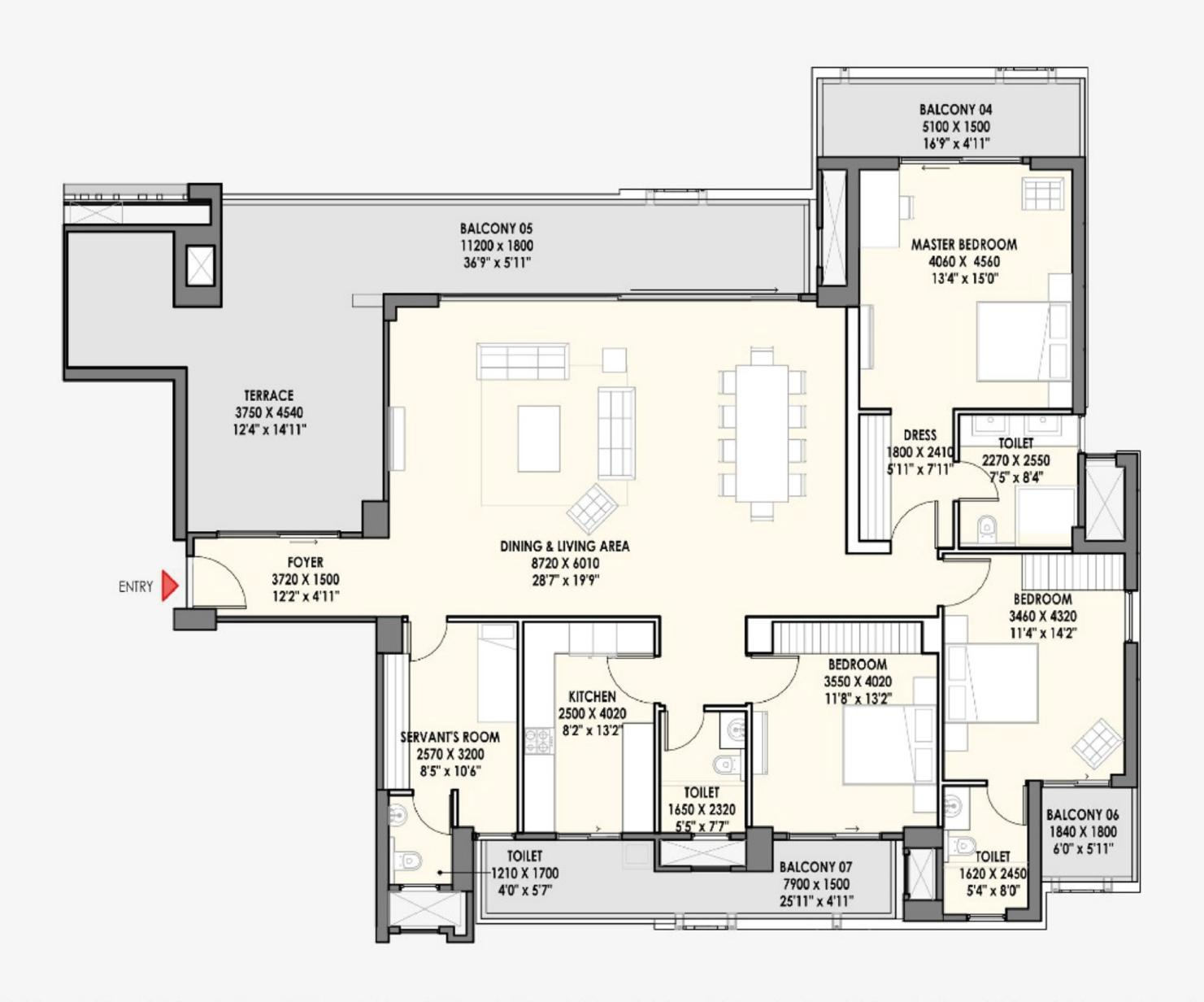
 BUILT UP AREA
 2207 sqft (205.037 sqm)

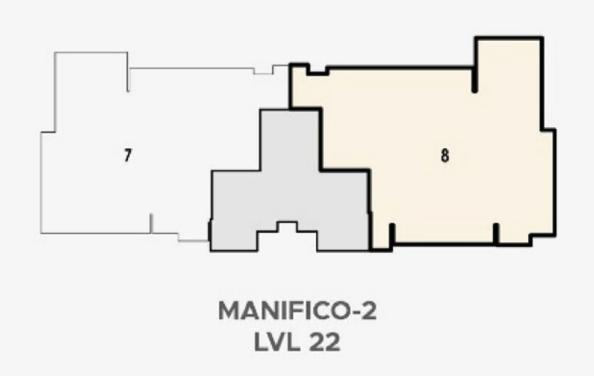
 CARPET AREA
 1667 sqft (154.866 sqm)

 BALCONY AREA
 686 sqft (63.798 sqm)

 EXTERNAL WALL AREA
 188 sqft (17.445 sqm)







- 1 sq. ft.= 0.093 sq.mt. 10.764sq.ft. 1.196 sq.yd. and 3.28ft. = 1mt
- All dimensions shown in feet/inches are close approximation to metric dimensions.
- Dimension may vary due to thickness of the plaster
- Total area includes RERA carpet area plus balcony area plus area of external walls and proportionate share of common area.
- Internal dimensions may vary after finishing plasters/titles etc.
- Some units may have different area including additional lawn/terrace area. Please check the area with the marketing team at the time of purchase.



KEY SPECIFICATIONS:

- All weather AC's in all rooms
- Digital lock on PU finished main door
- Marble/Stone flooring in Living / Dining and Kitchen
- AC4 laminated wooden flooring in all bedrooms
- Plastic Emulsion paint with gypsum plaster
- Composite stone counter in kitchen with hob and chimney
- 11 ft height floor to floor; 10.5 ft height clear
- High quality sanitary fittings and fixtures







ELDECO la vida bella

SECTOR 12, GREATER NOIDA (WEST)

3 / 4 BR PREMIUM RESIDENCES