

Contact : 63517 43354 / 98981 92323 / 96388 00449



"Shubh Labh Heights" Besides IOC Petrol Pump,
Nr. Dahegam Circle, S.p Ring Road, New Naroda, Ahmedabad-382330

Email: Shubhlabhheight@gmail.com







3 & 2 BHK PREMIUM LIVING SPACE & SHOPS



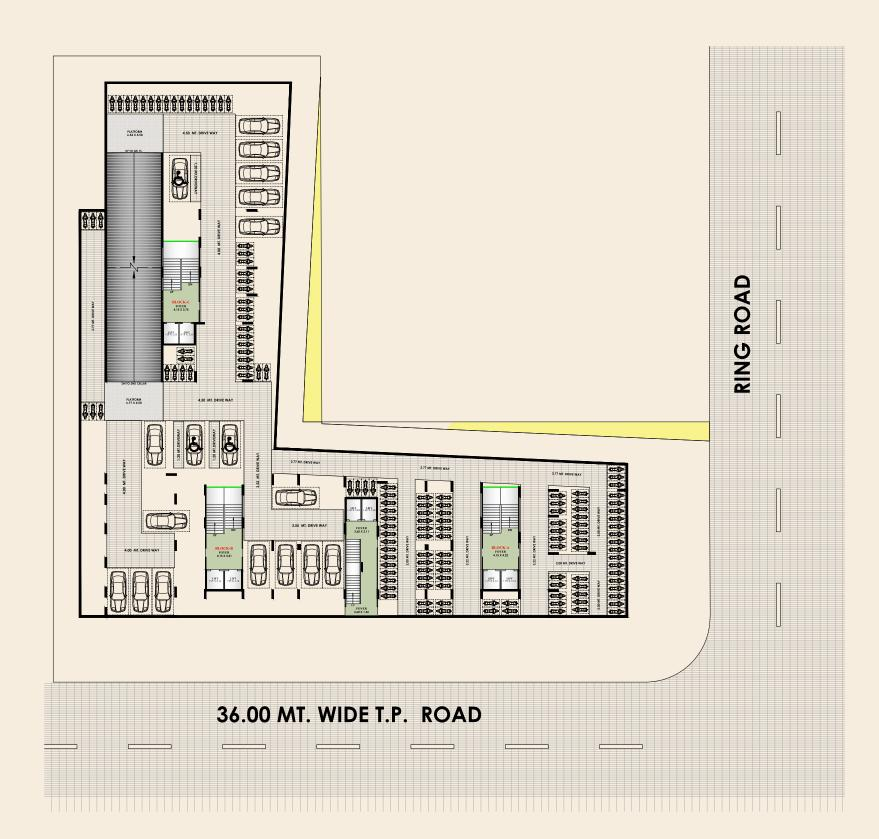
Living with freedom & joyness that's called







The happy Environs for your Love



2 ND BASEMENT LAYOUT PLAN

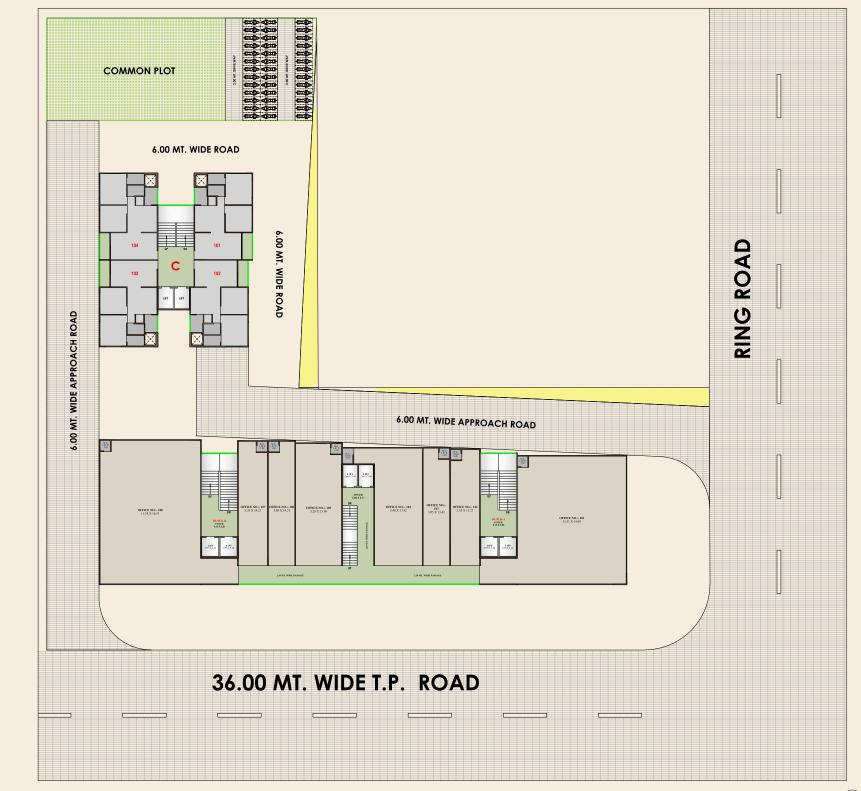


1 ST BASEMENT

LAYOUT PLAN

COMMON PLOT 6.00 MT. WIDE ROAD RING ROAD 6.00 MT. WIDE APPROACH ROAD 36.00 MT. WIDE T.P. ROAD

1ST FLOOR TYPICAL LAYOUT PLAN

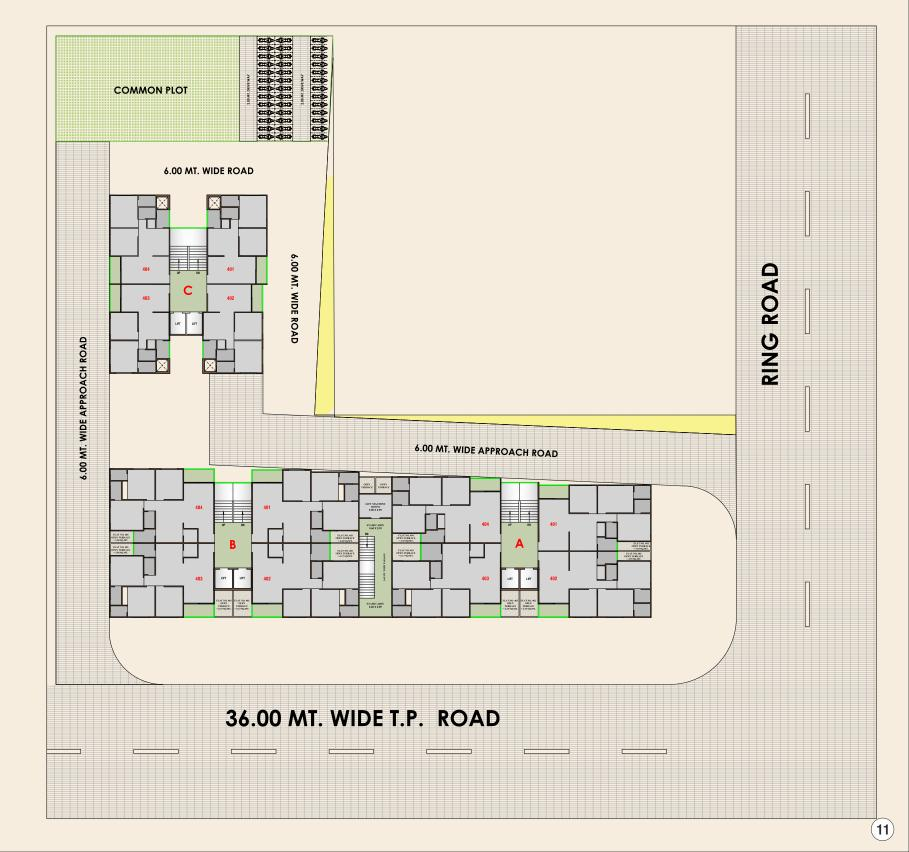


GROUND FLOOR

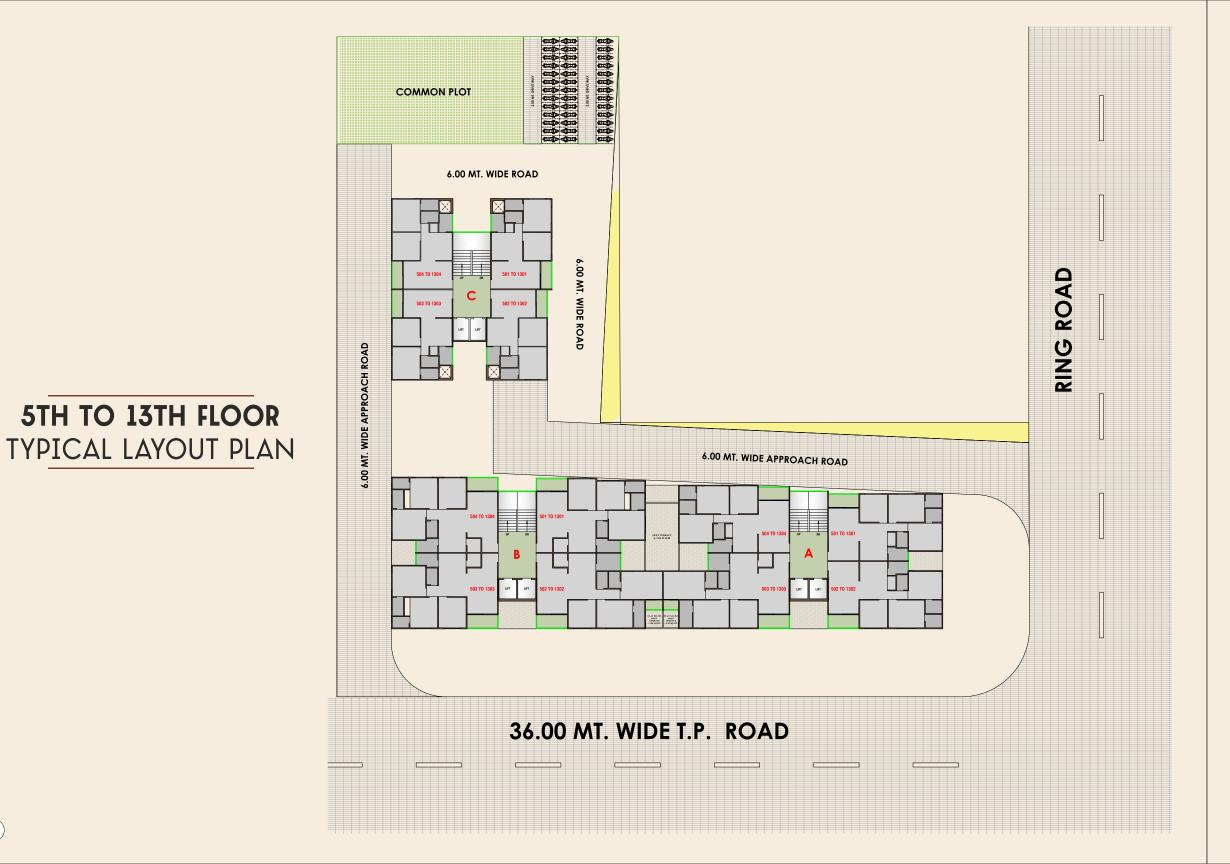
LAYOUT PLAN



4TH FLOOR TYPICAL LAYOUT PLAN



2ND & 3RD FLOOR



BLOCK - A 4TH FLOOR PLAN



5TH TO 13TH FLOOR

BLOCK - A5TH TO 13TH FLOOR PLAN



BLOCK - B 4TH FLOOR PLAN



BLOCK - B 5TH TO 13TH FLOOR PLAN

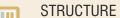




BLOCK - C 1ST TO 13TH FLOOR PLAN



SPECIFICATION

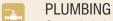


Earthquake resistance R.C.C. frame structure.



WALL

All internal walls will be finished with putty over mala plaster. All external wall be finished with double coat mala plaster with texture finish.



Concealed plumbing with premium quality pipes and fitting. For continuous water supply, a common borewell.

FLOOR FINISH

Premium quality designer vitrified tiles in drawing room dining area with kitchen and all bedroom area.

ELECTRIFICATION

Concealed copper flexible wiring with adequate number of electrical points & branded modular switches. TV point in drawing room & AC points in bedrooms.



Ready to use granite finished platform with SS sink, Designer glazed tiles with dado up to beam level.



DOORS / WINDOWS

Attractive entrance doors with standard safety lock & other decorative fitting.

All other doors are flush doors. Fully / Glazed aluminum windows with stone revile.



Fully Glazed designer Tiles on Bathroom walls upto the lintel level and colour coordinated sanitary ware.

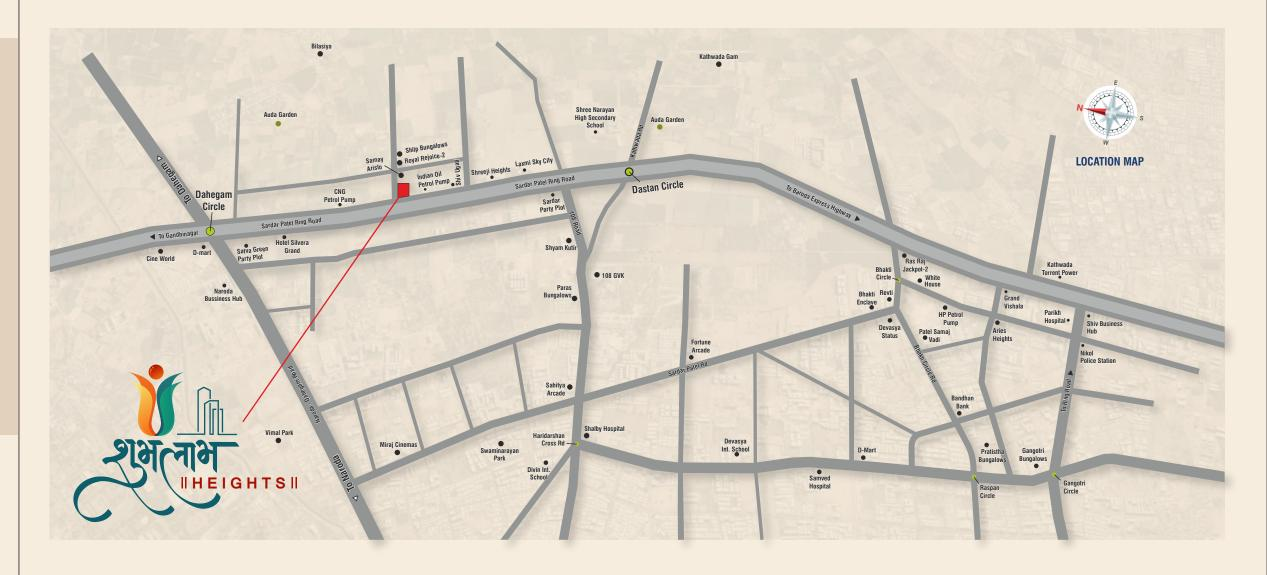


TERRACE

Open terrace finished with suitable water proofing with Chine-mosaic flooring for heat reflection.

NOTES

- Stamp Duty, Registration Charges, Legal Documentation Charges, Advance Maintenance, Fix Maintenance Charges, AUDA Charges and Electric Co. Charges including cable and sub-station cost shall be borne by the purchaser.
- GST or any additional charges, tunes, cess or duties levied by the government/ local authorities prior, during or after the completion of the scheme will be borne by the purchaser.
- Changes / Alternation of any nature, including the elevations, exterior colour scheme of the apartments or any other change affecting the overall design concept and outlook of the scheme are strictly not permitted during or after the completion of the the scheme.
- All elements, objects, materials, equipments and colour schemes are shown are artist's impressions. Actual may be different as per architect's designs.
- All dimensions shown here are unfinished to un finished wall.
- The brochure is intended only to convey the essential design and technical features of the scheme.



Attractive Residential Entry & Exit Gate Security Cabin

School Children Drop off Zone Society Office

Store Area

Wash Room for Male & Female

Decorative Entrance Fover Covered Loose Seating Area

Swing Area

Multipurpose Hall

Indoor TV Lounge

Indoor Games

Acupuncture Stone Walk Way Toddler Play Area Children Play Area

Parents Seating Area

Senior Citizen Sitting Area Community Open Sitting Area

Lawn Area

Loose Pot Plantation

Visitor Parking For 2 & 4 Wheels

Cycle Parking Area

Seating Area With Pergola Covered Gazebo

Open Seating Area

Swing Area Yoga Court

Seating Area

Aerobics & Zumba Floor

Party Area

Jogging Track On Terrace CCTV & Surveillance

24 x 7 Security

Pressure Pump System

2 Basement

Solar Unit On Each Block

Medical First Aid Kit (GYM)

Waiting Lounge With Seating In Foyer Area

2 Automatic Lift Each Block

Letter Box

Name Plate

Fire Fighting & Sprinkler System

Power Back up Generator For Common Utility

My Gate Application For Society

Heritage Elevation

Sky Track On Terrace

Greenery Around The Space

Indoor Gym with Equipment

